Vote by Mail Procedures Manual

Published by
Elections Division
255 Capitol St NE, Suite 501
Salem, OR 97310-0722

*In conjunction with*Oregon Association of County Clerks

503 986 1518 fax 503 373 7414 tty 1 800 735 2900 www.oregonvotes.gov Adopted by
Oregon Administrative Rule No. 165-007-0030



Secretary of State Dennis Richardson

Elections Division Rev. 09/2018

Contents

Election Personnel, Facility Management		Glo	ossary	51
and Supplies	3	Ac	ronyms	54
Security	6	Ар	pendix:	
Official Dropsites, Privacy Booths and Voting Assistance	9	1	Sample Observer Rules	56
Voter Registration	12	2	Sample Security Plan	57
Observers	17	3	Sample Replacement Ballot Envelope Specially Printed	60
Printing Ballots and Other Election Related Materials	18	4	Sample Replacement Ballot Envelope Rubber Stamp	61
Mailing Preparation and USPS Coordination	21	5	Vote by Mail Challenge Form, SEL 535	62
Issuing Ballots	26	6	Sample Provisional Ballot Envelope	63
Reception, Signature Verification and Sorting		7	Dropsite Security Plan Form	64
	28	8	Sample Signature Verification Problems	65
Opening Return Identification Ballot Envelopes	30	9	Sample Notice of Rejected Ballot	67
•			Sample Federal Only Ballot	07
Ballot Inspection Process Enhancing	32 33	10	Request Form, SEL 525	68
Machine-rejected ballots	33	11	Sample HAVA Identification Letters	69
Duplication	34		Sample Voter Registration	
Examples	35			0-74
Ballot Counting	37	13	Evaluating Signatures	75
Write-in processing Examples	38 38		Return Identification	
Special Handling	41		Ballot Envelope Oaths	76
Federal Contest Only Provisional Ballots Reissued/ Supplemental Ballots Replacement Ballots Unsigned Return Identification	41	15	Undeliverable Ballot Matrix	77
	41	16	Notice of Unsigned Return	
	41	10	Identification Ballot Envelope	78
	43	17	Notice of Non Signature Match	79
Ballot Envelope	44		Guide for Local Measure Elections	80
Multiple Signatures on Return		10	datac for Local Micasare Elections	00
Identification Ballot Envelope	44			
Non Signature Match	44			
Undeliverables Return Identification Ballot	46			
Envelopes from Previous Election	46			
Voter Name Change	46			
Challenged Ballots	47			
Certification	48			
Ballot Storage	50			

Election Personnel, Facility Management, and Supplies

Before filing deadline

Analyze space needs

ORS 254.472-254.474, 254.535, and OAR 166-150-0035

Adequate space is necessary to:

- 1 Assemble the ballot packets, if mailing preparation is performed in-house.
 - → Depending on the size of the ballot and the number of extra materials inserted, mail trays will hold approximately 200-250 ballot packets using a size #11 outgoing envelope.
 - → To control the flow of materials and expedite the overall process, various teams could be set up:
 - ✓ Control Team
 - ✓ Labeling Team
 - ✓ Packet Assembly Team
 - ✓ Support Team
 - ✓ Sort Team
 - $\stackrel{ extbf{(i)}}{}$ If inserting is performed by a mailing house, extra space may not be as critical.
- 2 Sort undeliverable ballots, since they should be reviewed timely. See page 46.
 - See Appendix 15, Undeliverable Ballot Matrix.
- 3 Process voted ballots:
 - → Signature verification
 - → Precincting
 - → Ballots needing further review
 - → Opening envelopes
 - → Ballot scanning
 - → Dropsite returns
- 4 Setup equipment, including space for a minimum of 3 voting booths.
- 5 Retain the master list of electors (return identification ballot envelopes) for 2 years.

Analyze staffing needs

The county elections official:

→ Ensures each individual performing signature verification relating to petitions or ballot return envelopes in their county is informed and receives instructions regarding the requirements and guidelines.

Regular elections staff:

- → Supervise the mailing preparation process if the election mailing preparation is performed in-house.
- → Provide on-site supervision if the election mailing preparation is performed by a mailing service.
- Peak periods may require either more personnel or staggered shifts, if space and/or equipment are not available or are being used to fullest capacity.

Election Personnel, Facility Management and Supplies (cont.)

Before filing deadline

Analyze equipment needs, which may affect space needs

Consider potential bottlenecks and solutions, such as:

- → Ability to run data exports/addresses for mailing companies,
- → Software that provides CASS certification (intelligent mail barcode),
- > Insertion, folding and sealing machines,
- → Printer,
- → Postage meter,
- → Automatic letter opener,
- → Electronic ballot sorting, or
- → Sorting (alpha and/or by precincts).

Ongoing

Tally system maintenance



The county elections official:

- 1 Shall obtain a copy of the written instructions for the operation and maintenance of any component of a vote tally system from the vendor.
 - Components include the network, program, software and system.
- 2 Shall keep a log of all maintenance performed on any component of the vote tally system after component is purchased and installed.

Analyze supply and postage needs

Inventory and order envelope stock:

- 1 Review envelope needs annually or as necessary. See Appendix 14 for minimum language required on return identification envelope attestation.
 - → Allow a minimum time frame of 3-4 months prior to an election for ordering and receiving envelope stock.
 - → Consider conferring with other counties for a group purchase to reduce printing costs.
 - → Consider elections that may require oversize envelope stock.
- 2 Military/Overseas envelopes.
 - → Available from the Secretary of State (forms SER 171 and SER 172).
 - → Refer to the Federal Voting Assistance Program for oath and envelope design.
- 3 Window envelopes.
 - → Without tax wording.
 - \rightarrow With tax wording as required by ORS 250.037(4) and 250.038.
 - → With or without postal indicia.
- 4 Return identification envelopes.
 - → Consider providing space for the residential address to be printed above the signature line for the voter to confirm their residential address is accurate.
 - → Consider providing space for the voter's name to be printed below the signature line.
 - → Consider adding ballot return instructions on envelope.
 - → Consider adding reminder of when ballot must be received (i.e. voted ballot must be received by 8 pm on Election Day or it will not be counted).
- See Mailing Preparation and USPS Coordination on pages 21-25 and Issuing Ballots on pages 26-27.

Election Personnel, Facility Management and Supplies (cont.)

Before filing deadline

Supply ordering and delivery

Anything you can do in advance of the filing deadline should be done.

- 1 Mailing supplies should be ordered and received.
- 2 Outgoing ballot envelopes:
 - → Envelope size may differ between elections (larger and/or extra weight may mean more postage; may also impact the inserting capabilities at the mailing house).
- 3 Incoming ballot envelopes:
 - → Secrecy
 - → Return identification

NLT 30th day before election

Establish official dropsites for ballot deposit

(See Official Ballot Dropsites on page 9.

NLT 10 days before election

In addition to regular staff, appoint needed persons to serve as elections personnel (**V**) ORS 254.476

Immediately after the appointment of elections personnel for processing ballots the county elections official shall:

- 1 Prepare a list of any persons that will participate in the ballot processing. The list should include the person's party affiliation and be updated as needed.
 - → Confirm personnel are not a candidate listed on the ballot (other than an incumbent candidate for county clerk), or a relative of a candidate on the ballot in that particular election. Relative is defined as:
 - ✓ spouse,
 - ✓ domestic partner,
 - ✓ child,
 - son-in-law,
 - √ daughter-in-law,
 - ✓ parent,
 - ✓ mother-in-law,
 - √ father-in-law,
 - ✓ sibling,
 - ✓ brother-in-law,
 - ✓ sister-in-law,
 - ✓ aunt,
 - ✓ uncle,
 - ✓ niece,
 - ✓ nephew,
 - √ stepparent, or
 - ✓ stepchild.
- 2 Make the list available for public inspection in the office upon request.
- **3** Administer an oath to such personnel.

Security

By January 31st of each year and within one business day of any change

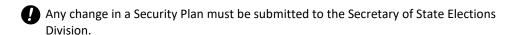
Analyze security needs



ORS 192.502(31) and 254.074

To the greatest extent possible, security plans should consider possible emergency circumstances and course of action.

- (i) Security plans are exempt from disclosure under the public records law.
- 1 Prepare an overall Security Plan and file it with the Secretary of State Elections Division.
- 2 Establish a written agreement for security measures with any vendor handling ballots.
- 3 Design security for:
 - → Periods of ballot transportation (e.g. from print shop to location of insertion; from mailing house to Post Office and from Post Office to elections office other than regular mail delivery).
 - → Ballots during scanning and/or processing.
 - → Ballot dropsites.
- 4 Establish guidelines for security involving observers.
- **5** Review office work area, building and ballot storage to assure security (alarms, cameras, special keys, limited keys).
 - (i) Ballots must be stored in secure area not accessible to the public.
- 6 Review security for:
 - → Vote tally systems
 - → Computer access security
 - → Off-site storage for system backups
- 7 Consider having a backup county with the same ballot counting capabilities (may want to exchange backups of the election set-up).
- 8 Establish post-election ballot security.
- 9 Provide the number and location of all video surveillance cameras within the elections office.



See Appendix 2, Sample Security Plan.

Before election

Establish security

Security protocols shall be established to ensure:

- 1 Adequate supervision is provided during all processing activities.
- 2 Only authorized personnel have access to secure areas.
 - → Use a log to maintain who has access (keys, electronic codes, etc.) to secure areas.
 - → To prevent unauthorized access an option is to install secondary locks accessible only to authorized elections officials for election-specific dates.

Security (cont.)

Before election

- 3 Ballots are maintained in a secure location at all times in accordance with the security plan filed with the Secretary of State Elections Division.
 - → If a secure room is not available, then ballots need to be secured in locked or sealed ballot container.
 - → If the ballots are kept in a separate locked room, it is not necessary to seal the transport carriers.
 - → If ballots are being transported within the same building, it is not necessary to seal transport containers.
 - → Use disposable numbered locks if available.



Use of motion detectors, video cameras, alarm systems and other technology may be appropriate supplements to locks.

Dropsite security

The county elections official:

- 1 Develops and files a new or amended dropsite security plan with the Secretary of State Elections Division.
- **2** Establishes times that dropsites are available.
 - → A dropsite can be opened on the first day ballots are mailed, but at a minimum must be open to the public beginning on the Friday preceding the election, during the normal business hours of each location.
 - → On Election Day dropsites must be open 8 hours or more and until 8 pm.
- **3** Establishes procedures for overnight security of ballots with dropsite personnel.
 - → Options include:
 - ✓ Using a room that will be locked
 - ✓ A vault

A ballot drop box located at an official dropsite must be:

- 1 Locked or sealed and accessible only by authorized personnel or deputized staff.
 - → The drop box must be transported only by election or deputized staff to the elections facility on a schedule or as needed.
- **2** Secure from being moved or tampered with.
 - → The box may be exchanged for a locked or sealed empty box on a schedule or it may be re-locked or re-sealed when emptied by authorized personnel.
- 3 At staffed locations (such as libraries, city halls, etc.) and located in view of on-site staff.

An outdoor drop box for drive-by or pedestrian traffic must be:

- 1 Accessible only by key in possession of authorized personnel.
- 2 Emptied according to an established schedule or more frequently if necessary.
 - → Transfer voted ballots in a locked or sealed ballot box, bag or pouch to the elections facility.

Security (cont.)

Before election

Establish supervision procedures and train staff

The county elections official:

- 1 Ensures all election personnel have received instructions regarding the requirements and guidelines for conducting an election.
- 2 Ensures all election personnel follow established procedures.

During election

Maintain an audit trail



ORS 254.074(3)

An audit trail must be maintained throughout the entirety of the election process.

- 1 Maintain all statistical information for each precinct. This must include the number of:
 - → Ballot envelopes received
 - → Ballot envelopes accepted
 - → Ballot envelopes not accepted
 - → Ballot envelopes rejected
 - → Tallied ballots
- 2 Consider using some reports available in OCVR such as:
 - → Ballot envelopes received accept/no accepted BP014
 - → Ballot envelopes rejected BP031
- 3 Consider maintaining logs for different stages of ballot processing. Logs may include:
 - → Election date
 - → Precinct number or name
 - → Number of ballots issued
 - → Name, team number or person
 - → Date and time processed (maintain for each time a precinct is processed)
 - → Number of challenged ballots
 - → Number of out-of-county ballots
 - → Number of write-ins and duplicated ballots
 - → Number of envelopes that do not contain a ballot
 - → Number of envelopes containing more than one ballot
 - → Number of provisional ballots counted and not counted

Official Dropsites, Privacy Booths and Voting Assistance

NLT 30 days before election

Establish official ballot dropsites



ORS 254,470

The following criteria must be used when establishing dropsites:

- 1 A dropsite must be maintained at each county elections office.
- Each county must have no less than 2 dropsites for every countywide election.
- There must be at least one dropsite for every 30,000 active registered voters in the county.
- 4 County elections officials shall ensure that within four miles of the main campus of each public university or community college there is at least one location designated as an official ballot drop site under ORS 254.470. The drop site need only to be open if the campus is within the electoral district for an election.
- (i) Consider concentrations of population, geographic areas, security and available funding when determining a dropsite location other than the county elections office or the County Courthouse. Dropsites need only to be open if the jurisdiction is within the electoral district for the election.

Designate placement of ballot drop box within a dropsite building

The following must be considered in placement of the ballot drop box within the dropsite building:

- → Security,
- → Voter convenience,
- → Access for the physically disabled,
- → Parking,
 - and
- → Public perception that dropsite is official and secure.

Ensure proper security measures are taken at all dropsites



(2) See Dropsite security on page 7.

30 days before election

File dropsite plan



OAR 165-007-0310

A dropsite plan must include the number and locations of all dropsites and be:

- → Filed with the Secretary of State Elections Division 30 days prior to Election Day.
- → Updated and filed with the Secretary of State Elections Division if there is any change in the location of any dropsite after the original plan is filed.
- (Q) See Appendix 7, Dropsite Security Plan Form.

Before election

Notify the public of official ballot dropsites

- 1 Publicize dropsite locations and hours of accessibility for each site.
 - → Counties may consider posting on the county website their dropsite locations.
- 2 Ensure dropsites are designated with official signage.
 - → Only signs worded as follows should be posted at each dropsite:
 - ✓ Official Ballot Drop Here
 - ✓ Official Ballot Depository

✓ Official Ballot Dropsite

- it is recommended that traditional Vote Here signs not be used to designate dropsites.
- Only personnel authorized by the county elections official may collect voted ballots within 100 feet from any ballot dropsite.

Official Dropsites, Privacy Booths and Voting Assistance (cont.)

Before election

Designate personnel to transport ballots

- 1 Designate personnel authorized to pick up ballots from dropsites.
 - → Only authorized personnel may transport the ballots to the elections office.
 - → If more than one person is used, it is recommended that they are not members of the same political party.
- 2 On Election Day, ensure authorized personnel are available at dropsites to determine that everyone in line at 8 pm is allowed to deposit their ballot.
- **3** Consider transporting ballots by law enforcement personnel or deputized personnel.

Instruct personnel

Review procedures with dropsite personnel to:

- → Ensure security of ballots at all times
- → Only accept ballots once a secure ballot drop box has been delivered to the dropsite
- → Ensure overnight security of ballots and follow the established procedures

Determine the frequency of ballot pick-up from dropsites

Daily ballot pick-up is recommended to minimize the number of ballots left overnight at dropsites.

When ballots are issued thru Election Day

Establish voting booths



ORS 254.472

For each election every location where ballots are issued:

- → Establish at least three suitable compartments, shelves or tables at which electors may mark their ballots.
 - ✓ The arrangement of the compartments, shelves or tables ensures that the elector may conveniently mark their ballot with absolute secrecy.
 - ✓ The compartments, shelves or tables must be available the entire time that ballots
 are issued.

Before election

For primary and general elections



ORS 254.474

The county elections official is required to maintain additional voting booths as follows:

- 1 In counties with more than 35,000 active electors, at least one voting booth must be established for each 20,000 electors.
- 2 All other counties must provide at least one voting booth.
- **3** The county elections official determines voting booth locations.
- 4 Each location with a voting booth must also be a designated dropsite.

Official Dropsites, Privacy Booths and Voting Assistance (cont.)

Before election

Plan for assisting voters with disabilities



ORS 254.445

- 1 Upon request, an elector is entitled to receive the assistance of two persons who are not members of the same political party or by some other person chosen by the elector.
 - → A person may not assist an elector if the person assisting is:
 - ✓ An employer of the elector or an agent of the employer
 - ✓ An officer or agent of the union of which the elector is a member
- 2 Upon request from an elector, the location where the elector would like election personnel to assist is negotiable. Possible locations depend on the individual elector's need and include:
 - → Voter's home
 - → Elections office
 - → Dropsite location
 - → Community service center
 - → Senior center or assisted living facility

Educate voters



(✓) ORS 254.071

- 1 The county elections official shall make every reasonable effort to acquaint electors with the ballot format to be used in the election and the methods used to mark ballots to cast a valid vote.
- 2 Counties may provide the Elections Division with written voter education materials or a website link to your county elections website for posting on the Secretary of State's website.

Voter Registration

Ongoing

Process voter registrations, voter updates and automatic voter address updates (3) ORS Chapter 247, 247.125, 247.292-247.295

Counties should:

- → On the date received, date stamp cards on the top front of all registration materials.
- → Transfer between counties within 5 days.
- → Perform routine voter file maintenance throughout the year.

Counties may:

- → Update a voter's address information without a signature from the elector if they have received written evidence:
 - ✓ That the address has changed
 - ✓ They are confident it is from the voter, DMV or USPS

If a person registering to vote alters any information printed on a registration card regarding the indication that the person is a citizen of the United States or the signature statement in which the person attests to the person's qualifications as an elector and the information supplied on the voter registration card the county elections official is prohibited from registering the person.

HAVA requirements

HAVA requires new registrants in the State of Oregon to provide identifying information to be eligible to vote on federal offices.

If they have a current, valid Oregon DMV Driver's License or Identification Card:

- → Their Oregon DMV Driver's License/ID number may be provided by the registrant or obtained from the DMV database
 - (i) The license or ID number must be current and valid.
 - ✓ A suspended license is valid
 - ✓ A revoked license is not valid

If they do not have a current, valid Oregon DMV Driver's License or Identification Card:

- → The last four digits of their Social Security number
 - The registrant must affirm that they do not have a valid Oregon Driver's License/ID number by selecting the appropriate box.

If they do not have a current, valid Oregon DMV Driver's License/ID or a Social Security number and are registering by mail:

- → A current and valid photo identification that shows their name
 - i If an expiration date is provided on the photo identification that identification must not have expired.
- → A current utility bill, bank statement, government check, paycheck or other government document that shows their name and address
 - The address listed must match the residence or mailing address submitted on their voter registration card.

or

- → Proof of eligibility under the Uniformed and Overseas Citizens Absentee Voting Act (UOCAVA) or the Voting Accessibility for the Elderly and Handicapped Act (VAEH).
 - The registrant must affirm that they do not have a valid Oregon Driver's License/ID or a Social Security number by selecting the appropriate box.

(Q) See Appendix 11, Sample HAVA Identification Letters.

OMV (Oregon Motor Voter)

The Oregon Motor Voter registration process begins when a qualified individual takes one of the following actions at DMV:

- → Applies for an original driver license, permit, or identification (ID) card;
- → Renews a driver license, permit or ID card; or
- → Applies for a replacement driver license, permit or ID card.

Only those interactions will initiate the Oregon Motor Voter registration process. If an individual has a different interaction with DMV, such as registering a vehicle, that interaction will not initiative Oregon Motor Voter registration. Such an individual may become registered through Oregon Motor Voter if they later apply for an original, renewal, or replacement license, permit, or ID card.

Ongoing

Ensure registration effective date accurate O ORS 247.012(3)(c), OAR 165-005-0055

A voter's registration is effective the date the completed registration card was received (date stamped) by:

- → A county elections office
- → Secretary of State's office

or

→ A designated state agency listed in OAR 165-005-0055

Missing information or an unintentional error on a registration card can affect the effective date of a voter's registration. If the registration record has a:

- 1 Missing or an incomplete date of birth, or contains an unintentional scrivener's error and the missing information is then provided or the error is corrected.
- 2 Missing the answer to the question "Are you a citizen of the United States of America?" attempt to contact or send a notification to the voter to come in to complete or fill out a new registration card by Election Day and prior to issuing a ballot. The voter's registration is effective on the date the registration would have occurred if the registration record had been completed.
- Minimum requirements do not apply if the voter is currently registered and in either active or inactive status.

Determining voter qualifications as it pertains to residential address – new registrations or updates ORS 247.035(1)(a), 247.035(3), 247.038, 247.174(3)

After receiving a complete registration card the county elections official must determine if the voter is qualified to register to vote. **Qualifications are:**

- 1 US citizen
- 2 At least 16 years old
- 3 An Oregon resident
 - → A person's residence must be the place in which habitation is fixed and to which, when the person is absent, the person intends to return. Some factors to consider in determining residence include:
 - ✓ Where the person receives personal mail
 - ✓ Where the person is licensed to drive
 - ✓ Where any immediate family members of the person reside
 - ✓ The address from which the person pays for utility services
 - ✓ The address from which the person files Federal or state income tax returns

If the county elections official determines that the registration should not be accepted because of ineligibility:

- 1 A notice that more information is required should be promptly sent to the person.
- 2 If the person does not respond, a rejection notice is sent.
- **3** The person whose registration or update to a registration is rejected may apply to the county elections official no later than the 10th day after the rejection notice to request a hearing.

Ongoing

- 4 The county elections official has 10 days from the receipt of the application for a hearing to notify the applicant of the place, date and time of the hearing.
 - The hearing must be scheduled no sooner than the 2nd and no later than the 20th day after this notice is given. If nothing is received, no action is required.
- **5** At the hearing, the applicant may present evidence of qualification. If the county elections official determines that the applicant is qualified, the registration should be processed.
- (Q) See Appendices 12, 12a, 12b and 12c, Sample Voter Registration Inquiry Letters.

The Rights of Homeless Voters



ORS 247.038

Individuals who are homeless may register to vote if they meet the basic qualifications (age, U.S. citizenship, Oregon residency, etc.). The same applies to people who reside in a shelter, park, motor home, marina or other identifiable location.

Residence and Mailing Address for Homeless Voters



ORS 247.038

A homeless voter's Oregon residence address may be <u>any place within a county</u> that describes the voter's <u>physical location</u>.

- → This does *not* have to be where he or she sleeps, since some people without homes do not always sleep in the same location.
- → It also does *not* have to be a place that has a standard postal address.

Many of these voters will have mailing addresses that are different from their Oregon residence addresses.

- → The voter may decide to make a county elections office their mailing address and pick up their ballots there. Be sure to let voters know about this option, since it may be the most convenient one for them.
- → The voter may receive mail by General Delivery. This is a USPS program for people who can't afford a PO Box that allows them to pick up their mail at a post office.
 - ✓ Accept this as a valid mailing address.
 - ✓ In OCVR enter "GENERAL DELIVERY" in the Address field of the voter's mailing address and fill out the City/State/Zip fields immediately below.

(ex) General Delivery address:

Chester J. Lampwick General Delivery Salem, OR 97301

Inquiring into validity of current registrations



ORS 247.195

The county elections official may inquire at any time into the validity of the registration of any elector.

- 1 If the county elections official determines there is a need to question a person's registration, the county elections official mails a written statement to the elector that describes the nature of the inquiry and provides a suitable form for reply.
- 2 Not later than the 20th day after the date of mailing the statement, the elector, in writing, may state that the information on the registration card is correct, or fill out a new registration card.
- **3** If the county elections official determines that the inquiry has not been satisfied, the county elections official will schedule a hearing and mail a notice to the elector of the date, time and place.

Ongoing

- The hearing must be scheduled no sooner than the 2nd and no later than the 20th day after this notice is given.
- **4** At the hearing, the elector may present evidence of qualification. If upon conclusion of the hearing, the county elections official determines that the registration is not valid, the registration shall be cancelled.
- (Q) See Appendices 12c and 12d, Sample Voter Registration Inquiry Letters.

Registration between counties



- 1 Moving from one county to another within Oregon is a registration update.
 - → To avoid creating duplicate voter registration records in OCVR all registration records processed need to be searched statewide for any potential duplicates.
 - → All potential duplicates need to be carefully compared for similar names, dates of birth and signatures. (includes active and inactive only)



Best Practice: Examine all names on the duplicate list. Some matches may have a lower percentage score due to last name changes or data entry errors.

- **2** After receiving evidence a voter moved out of the county, the county elections official may inactivate the voter's registration.
 - → If a voter has already cast a ballot in their previous county during the course of an election, the new registration card may be processed but for eligibility purposes, the voter is only to be included in the county where the ballot was counted.

Updating registrations based on written evidence from USPS, other county office or voter confirmation card ORS 247.013(6)(b), 247.563(2)(e)

- 1 Whenever there is evidence that an elector needs to update their registration, the county elections official shall inactivate the registration and mail a written notice (Voter Confirmation Card (VCC)) to the elector.
- 2 The notice must be forwardable, include a pre-paid postage return card and state:
 - → The elector should return the card promptly.
 - → If the card is not returned by the voter registration cut-off (21st day), the elector may be required to re-register.
 - → The elector's registration will be cancelled if the elector neither votes nor updates the registration through two general elections.
- 3 Upon return of the Voter Confirmation Card, the elector's registration can be updated.
- (i) If the information received is from the postal service, the elector or another county elections official, the elector's registration should be updated and a Voter Notification Card (VNC) sent.

Consider NCOA update with USPS or possible mass registration confirmation

- → These processes are not required but should be considered to help keep registration files updated.
- → Under Oregon election law the Secretary of State subscribes to the USPS change of address service. If an elector's record appears different than USPS the Secretary will provide to each affected county the information obtained from the change of address service for the county official to make final determination.

March of even numbered year

Notify nonaffiliated voter (NAV) if major political party opens primary election



ORS 254.365(3)(a)

Major political parties must notify the Secretary of State no later than the 90th day before the primary if they intend to open it to nonaffiliated voters.

- → The Secretary of State will inform counties no later than the 85th day before the primary election whether any party has opened its primary.
- → Follow procedures as directed for tracking NAVs requesting major party ballots.

NLT 61 days before election

Inactivate and notify voters who have not had any activity during the prior 10 years ORS

ORS 247.013(6), 247.013(7)

The registration of an elector shall not be moved to an inactive status due to no activity during the 60-day period before an election in that county.

21st day before election

Deadline for new voters to register

ORS 246.021(4)(a), 247.021(3)(b), 247.012(3)(c), OAR 165-005-0055

To vote in an election, a new registrant's card must be:

- → Postmarked no later than the 21st day immediately preceding the election
- → Received by the county election official or designated state agency listed in OAR 165-005-0055 no later than the close of business on the 21st day prior to the election if submitted by a voter registration drive
- → Received by 11:59 pm on the 21st day before the election if submitted using the online registration system
 - This only applies if the voter is not currently registered in Oregon. Moving from one county to another within the state is an update to the voter's registration, not a new registration.

21st day before primary election

Last day to change party affiliation and last day for NAVs to request a major party ballot except as noted below ORS 254.365 (3)(a), 254.470(3)(c)

- → Postmarks **do** apply for valid party affiliation updates.
- → Postmarks **do not** apply for NAV ballot requests.
 - Nonaffiliated voters must request a party ballot who has chosen to open their primary election no later than 5 pm the 21st day prior to the primary election.

Observers

Ongoing

Provision is made to allow for attendance by observers during all ballot processes (\$\sqrt{}\) ORS 254.415-254.426, 254.482, ORS 258.211 (2)(a)

Members of the public may observe all ballot processes except confidential election processes such as the challenged ballot process.

If a county is conducting a recount regarding a candidate the affected candidate or an elector authorized in writing by an affected candidate, and an elector authorized in writing by each major or minor political party may be present to watch the recount.

The county elections official:

- → Will determine the number of observers allowed at any given time based on space and staff availability.
- → May add additional restrictions as needed.
- → May conduct tours and/or access to the public for educational and/or media purposes, not classified as official observers.
- (Q) See Appendix 1, Sample Observer Rules.

Printing Ballots and Other Election Related Materials

95th day before primary and general election

Generate special absentee ballots



ORS 253.565

Utilize the Open Offices list available on the Secretary of State's website oregonvotes.gov to prepare the special absentee ballot.

NLT 84 days before primary and general elections

Arrange with printer for voters' pamphlet production



OAR 165-007-0030

The Secretary of State sends a memo to each county asking if the county will be producing a voters' pamphlet.

The county must notify the Secretary of State of their intent to publish or not publish a county voters' pamphlet. If not producing a voters' pamphlet the county is asked to provide a list of local offices that will be open at the election. A county may:

- 1 Publish a county voters' pamphlet and distribute it themselves (either by mail or with official ballots). If this option is chosen, pamphlets must be distributed not later than the last day to mail ballots to voters.
 - → If inserting county voters' pamphlet with the ballot, consider:
 - ✓ Postage costs
 - ✓ Limitations for the inserting machines
 - ✓ Delivery deadlines to accommodate mailing house or in house insertion
 - ✓ Printing may be completed later than ballot printing and closer to mail out date
 - → If mailing separately, consider:
 - ✓ There will be additional cost in postage
 - ✓ Timing of voters' pamphlet delivery must coincide with ballot delivery (ideally, voters' pamphlet should be delivered one week prior to mailing of ballots)
 - ✓ Give deadlines to printer that allows for timely delivery to Post Office
- 2 Publish a county voters' pamphlet and have it inserted in the state voters' pamphlet. This option is only available at an election for which the Secretary of State is required to publish a pamphlet.
 - → If combining with state voters' pamphlet, consider:
 - ✓ County's time frame must meet State's deadlines
 - ✓ Give to printer allowing for timely delivery to State
- **3** Not publish a county voters' pamphlet. Certain local candidates and measures would then be eligible to be included in the state voters' pamphlet.
- Consider preparing a voters' pamphlet type of publication for military and overseas voters or prepare a notice to be inserted with ballots for military and overseas voters, which directs them to state or county websites to obtain voters' pamphlet information.
- Voters' pamphlet arguments and candidate statements are exempt from public review until the 4th business day after the filing deadline for materials.

Before filing deadline or ASAP

Arrange with printer for ballot printing



ORS 254.115 – 254.195, 254.470

- 1 Advise vendor of possible ballot quantities and the number of variations (ballot styles). Determine quantity of blank ballots for ballot on demand.
- **2** Consider possible weight limitations (printing instructions back-to-back will reduce the amount of paper and overall weight of the mailing).

Printing Ballots and Other Election Related Materials (cont.)

Before filing deadline or ASAP

- 3 Consider different colors for different ballot types or districts.
 - → At the primary election, you may print ballots for the major political parties in different colors. If a county chooses to print their major party ballots in color:
 - ✓ Yellow shall be used for the Republican Party ballot
 - ✓ Green shall be used for the Democratic Party ballot
 - ✓ Blue shall be used for the Independent Party ballot
- 4 Include required information and warning per ballot type. Information to be printed on each ballot shall include:
 - → Instructions to voter
 - → What to do if you make a mistake
 - → Warning required by ORS 254.470(5) and
 - → Vote both sides of ballot (if appropriate)
- **5** For primary election, analyze the number of nonaffiliated voters (consider buffering ballot quantities to accommodate for party changes or parties opening their primary).
 - → The Secretary of State will notify counties if a major political party chooses to open their primary election to nonaffiliated voters.
- **6** Determine process for issuing precinct committeeperson ballots and for issuing major party ballots to NAVs, if applicable, for a primary election.

Before or NLT filing deadline

Set up election in computer system



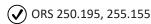
Use Secretary of State's random alphabet list for candidates provided in the certification document or in OCVR.



During a primary election major parties and NAVs are coded in OCVR.

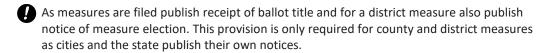
NLT 61 days before election

Certify to other counties joint district and city filings



If an office or measure will appear on more than one county ballot the filing officer:

- → Certifies the office or measure within OCVR and
- → Notifies in writing the other county elections officials of the office or measure that was shared.



Printing Ballots and Other Election Related Materials (cont.)

Filing deadline

Order ballot styles

(√) (

ORS 254.115 - 254.145, 254.195, 254.470

- 1 Order quantities to accommodate NAVs if a party opens primary to include NAVs.
 - (i) NAVs cannot vote on precinct committeepeople or any other offices excluded by the political party.
- **2** Consider extra quantities for voters who update their registration information between the 21st day prior to the election and Election Day.
- **3** Some printing concerns to remember:
 - → Do not split a contest between two columns or pages, indicate clearly when to vote both sides of the ballot.
 - → Don't forget required information, instructions on how to mark your ballot and warning required by ORS 254.470(5).
 - → Minimum ballot printing requirement for measures is measure number, caption and yes/no statements (for state measures) or caption and question (for local measures).
 - → Complete ballot title and fiscal impact statements for state measures must be provided in ballot packet.
 - → In the case of a recall election the following shall be printed on the ballot: the reasons for the demand, the justification and the question Do you vote to recall ______ from the office of ______ ? with the name of the person against whom a recall petition has been filed printed in the first blank space and the public office held by the person printed in the second blank space and yes/no statements.

Before printing

Proof everything



Proof again.

ASAP after receiving printed ballots

Test ballot programming and ballot readability by running test ballots in each ballot-counting machine

Test as soon as possible after receiving printed ballots. Consider using staff who will not be involved in conducting the actual test to mark the ballots.

- Test all ballot styles.
- Part all precincts.
- Perform every function to be used on election night.
- (i) The test deck may include logic and accuracy sample.
- (Q) See Preparatory Test on page 37.

Before ordering envelopes

Have the USPS review or help design your outgoing and return envelopes to ensure they meet the necessary postal standards for automated handling

- **1** Apply for non-profit indicia (imprinted permit number to show method of postage payment).
- 2 Discuss with USPS options for return mailing address for the voted ballots. These include:
 - → Your office address and zip plus 4
 - → USPS assigns a special plus 4 for the elections office only
 - → Use a Post Office Box
 - → Ensure that your IMB is printed on the envelope
- **3** Evaluate outgoing and return envelope design with the USPS Mailing Requirements Section which will:
 - → Review for or provide proper wording and placement of endorsements on your envelopes as they apply to USPS.
 - → Provide camera-ready copy of the front side of both outgoing and return envelopes for the printer.
 - → Provide the 11-digit barcode for your return address.
 - ✓ Does not include your logo which you will need to add.
 - → Review the outgoing and return envelope sizes for postal rate conformity and the paper and ink colors for readability.
 - ✓ Measure the thickness to ensure it doesn't exceed .25 inches.
 - ✓ Consider using different colored bands or stripes on envelopes for different ballot types or different elections.
 - ✓ Inform USPS if you are changing the return envelope colors for each election.
 - → Assist in redesigning the return identification ballot envelopes to reduce the need for additional postage.
- (i) Always have the USPS review and sign-off on the printer's Blue Line for the front side of your outgoing and return envelopes before they are printed. Keep this for your records.
- Use the USPS Election Mail Logo on all election-related materials. Discuss potential rate increases that may affect this mailing.

Before filing deadline

Identify and review mailing requirements

- 1 Identify:
 - → Timelines and scheduling (may want to allow for possible delays)
 - → Staffing needs at all stages of the process (on-site supervision is required)
 - → Staging requirements (work areas for bar-coding, tray assembly, zipping/sorting, etc.)
- 2 Review:
 - → county security plan for compliance.
- **3** Establish method of addressing envelopes, such as:
 - → Formatting voter and address information
 - → Envelopes vs. labels

Continued next page.

Before filing deadline

- 4 For inserts that may be needed, check with vendor on insert capability:
 - → Secrecy envelopes/sleeve
 - → Return and military envelopes
 - → Ballot (one or more)
 - → Text of ballot title or style if not printed on ballot
 - → Local voters' pamphlet (if applicable)
 - → Measure flyer
 - → Map (if applicable)
 - and
 - → Dropsite information (if applicable)

Arrange with vendors to have supplies delivered

Ensure applicable supplies are ordered and delivered.

- 1 Envelopes
 - → Does the election require oversize envelope stock?
 - ✓ Larger and/or extra weight may mean more postage.
 - ✓ May also impact the inserting capabilities at the mailing house.
 - → Does the election contain a bond, local option or permanent rate limit measure?
 - ✓ ORS 250.037 and 250.038 require the following tax increase notice be printed clearly and boldly in red: "Contains Vote On Proposed Tax Increase."
 - ✓ This only applies to property tax issues regarding bonds, local option taxes and
 establishment of permanent rate limitations. Does not apply to other revenue
 measures.
 - → Does the election contain a renewal of an existing local option tax?
 - ✓ The language on the outer envelope shall read "Contains Vote on Renewal of Current Local Option Taxes."
 - ✓ A measure renews a current local option tax if it is for substantially the same purpose and asks for a rate or amount that is equal to or less than the current rate or amount.
 - Required language is contained within the publication "Tax Election Ballot Measures "provided by the Department of Revenue.
 - If the weight of the returned ballot requires more than regular postage that information can also be printed on the same standard envelope as needed.
- 2 Labels, if applicable for printing addresses for outgoing and/or incoming envelopes
- 3 Local voters' pamphlets
- 4 Other inserts such as dropsite locations
 - → Consider different colors for different inserts.
- Ballots and voters' pamphlets cannot be ordered in advance, but your printing contract should be in place, including estimated quantities by this time.

NLT 1 week after filing deadline

Coordinate with USPS

- 1 Contact your local postal representative to coordinate election mailings.
 - → Coordinate with USPS (preferably with the postmaster of your county).
 - → Consider direct contact with all Post Offices in your county for ballot mailing coordination.
- 2 Discussions should include date, time and location for delivery of ballots to the Post Office.
 - → Provide date you will deliver ballots (and voters' pamphlets, if mailing your own) to the Post Office for mailing. Explain that these are statutory dates...not arbitrary.
 - ✓ Take into consideration the size (number of ballots) of the election, allowing for as much time as possible for processing the returned ballots.
 - ✓ Take into consideration holidays or three-day weekends so ballots won't sit in a mailbox over a long weekend.
 - → Coordinate time of ballot delivery.
 - ✓ The Post Office will schedule a time frame that allows for the immediate distribution
 of ballots.
 - ✓ If more than one county will drop their ballots at the same Post Office on the same date, it is important to coordinate the time of delivery for each.
 - → The location of where ballots are to be delivered.
 - ✓ The larger Post Offices sometimes require delivery to a specific dock area.
- **3** If delivery is by truck, the Post Office will require the truck to be weighed before the mailing is loaded (light) and again before off-loading the ballots (heavy).
- **4** Go over expected dates for delivery of ballots to voters.
- 5 Inform USPS:
 - → Of date voted ballots must be returned to elections officials in order to be counted.
- 6 If a mailing house will deliver ballots directly to the USPS, advise the USPS of the mailing house you're using and the name and phone number of your contact at the mailing house.
- 7 Discuss steps you can take, if any, to make processing more efficient for the USPS.
- **8** To ensure everyone is on the same page counties may consider sending a follow up with a letter to the postmaster documenting your conversation and agreements.

Coordinate with mailing house, if applicable

- 1 Establish method of addressing envelopes.
- 2 Discuss:
 - → Timelines for providing addressing information
 - → Information to be printed on the envelope/label
 - → The format of the printed information on the envelope
- 3 Communicate legal mailing dates and your expectations from mailing house.
- 4 Discuss who will fold ballots and any additional inserts, if applicable.
- **5** Finalize ballot transportation security processes:
 - → How will ballot transport security needs be met
 - → From county office or vendor to mailing house
 - → From mailing house to Post Office

NLT 1 week after filing deadline

- **6** Specify required quality control processes (tracking, audit trails) and level of communication between county and mailing house.
- **7** Request any specifics from them that you may be able to provide that would make the addressing/mailing process more efficient for them.
- **8** To ensure everyone is on the same page counties may consider sending a follow up with a letter to the mailing house documenting your conversation and agreements.

Before mailing ballots

Prepare mailing

Provide the USPS with a Sample ballot packet for their inspection.

Rev. September 2018

Barcode the mailing

Consider bar-coding outgoing Vote by Mail packets. The speed and efficiency of delivery for bar-coded mail is greater than non-bar-coded mail.

Determine the number of mailings

To qualify for bulk mailing, all mail pieces in the mailing must weigh the same.

Packets with five inserts will weigh more than packets with four inserts, so there will be two mailings (one for packets of four and one for packets of five).

Use required forms and mailing profiles

- → Use current postal forms.
- → If a mailing service is used, forms will be provided for you, but be sure that coordination with USPS has already occurred for acceptability of the forms.

Determine what postal supplies are needed

Discuss when and what supplies will be needed for the mailing and arrange for pick-up. **Supplies include:**

- → Trays, sleeves or sacks
- → GPCs or pallets
- → Labels, tags and stickers
- if a mailing service is used, be sure to verify that the service will be providing all the needed supplies or can obtain them for you.

Give USPS a check for the postage accounts

There are two separate postage accounts that will need a deposit:

- → Postage for the non-profit account to cover the outgoing postage
- → Postage for the undeliverable account to pay for undeliverable returns

Date ballots mailed

Coordinate a time with USPS to pick up the mail each morning

Even if the return address is the elections office, you can arrange with USPS to pick up the voted/returned ballots each day. This will allow for earlier ballot processing.

- (i) The elections officer must arrange for the secure transport of ballots.
- See Security on page 6.

Before Election Day

Coordinate with USPS for pre-8 pm Election Day pick-up of ballots for your county

- → Counties may consider coordinating with the USPS for a pre-8 pm Election Day pick-up for all counties.
- → It is necessary to coordinate with USPS for the latest pick-up time for last minute returns before 8 pm on Election Day.
- → If your county contains a regional processing center and you do not have an election, consider coordinating with adjoining counties for an Election Day pick-up of their ballots.

Issuing Ballots

NLT 95 days before primary and general elections

Mail special absentee ballots



ORS 253.565

Mail the special absentee ballot to those military and overseas electors who have requested it.

45th to 18th day before election

Begin addressing process

- 1 Addresses may be printed:
 - → Directly onto the envelope
 - → On labels
- 2 Addressing and inserting may be done:
 - → Mailing house
 - → In-house
 - (Q) See Analyze space needs on page 3.
- 3 Address format on all return envelopes should contain the following:
 - → Name
 - → Mailing address
 - → Residence address, if possible
 - → Election date or code
 - → Voter/ballot identification
 - → Precinct number or name
 - → Party code (Primary Election only)
 - ✓ The party code used may not disclose to the public what party the voter is affiliated. with.
 - → Style/format code
- 4 Consider color usage in the following areas (always consider USPS readability):
 - ✓ Ink color on envelope
 - ✓ Different colors for address labels
- **5** Consider using barcodes or OCR fonts for voter identification.
- **6** Use automated sorting of returned ballots (precincting) when possible.

NLT 45 days before election

Mail military and overseas elector ballots



(**V**) ORS 253.065, 253.510, 253.690

- 1 Mail paper ballots if material from printer is not yet available.
- 2 Include information on returning voted ballot by fax or email.
- 3 Include the following statement with your military and overseas voter ballot packets in accordance with the MOVE Act:
 - → In order to determine whether your ballot was received by your county election official please visit oregonvotes.gov and go to the My Vote button where you can track your ballot. Additional information for military and overseas voters is available at oregonvotes.gov.
- (Q) Refer to the UOCAVA guidelines for military/overseas process.

NST 29 and NLT 14 days before election

Mail ballots to out-of-state voters

Consider using First Class postage to expedite delivery.

Issuing Ballots (cont.)

20th to 14th day before election

Mail all remaining ballots on date arranged with USPS



√) ORS 254.470(3)

Maintain uniform timeframe for mail out.

Ongoing and before election

Include eligible registrations in mailing

Check postmarks for eligible registrations and include in original ballot mailing.

- → If possible, pull the original ballot from the mailing and send only the new ballot.
- → If not possible, reissue a ballot and make the appropriate entry into the voter's record which alerts the county elections official that a reissued ballot has been sent and the original ballot has been inactivated.
 - ig(f i ig) OCVR maintains a supplemental record and the original master record as they are updated.
- (Q) See Deadline for new voters to register and Last day to change party affiliation on page 16.

Updated voter registrations

- 1 Voters who update their information will automatically be issued a ballot.
 - → Ballots are not required to be mailed after the 5th day before the election.
 - → Verify previous registration and that the voter has not already voted in this or in another county (and for the Primary, is not changing their party affiliation).
- 2 At the voter's request, updates for voters out-of-state or out-of-country that would not have sufficient time to be mailed a ballot and returned by Election Day may be faxed or emailed their ballot with specific instructions how to return, provided there is sufficient time for the voter to mail back their ballot by Election Day.
- 3 When a voter updates for the purpose of a name change only, the voter may vote once under the previous name.
 - → The county elections official may reissue a ballot at the request of the voter.

Ballot Issuing Based on Registration Status, within or between counties

After processing the voter's updated registration, continue as follows:

- 1 If the voter was previously inactive issue a ballot.
- 2 If the voter was previously active and has not cast the original ballot issued from the previous county, issue the voter a ballot from the new county.
- 3 If the voter was previously active and has not yet voted in the current county reissue the voter a ballot.
- (Q) If the voter was previously active and has voted in the previous county or a voted ballot is received by more than one county see Multiple Ballots on pages 42-43.

Federal only, provisional, reissued, supplemental or replacement ballots

(Q) See Special ballots on page 41.

Reception, Signature Verification and Sorting

After mailing ballots

Receive voted ballots

- **1** Ballots can be returned to:
 - → Any Oregon county elections office
 - → Any officially designated ballot dropsite in the state

Rev. September 2018

- → Through USPS or other delivery service to the county elections office
- 2 When a ballot has been returned by the voter, it is included in the elections database in OCVR for the election.
 - The master list and logs for tracking reissued, replacement and challenged ballots are maintained in OCVR.
- **3** Reissued and replacement ballots must be identified to ensure only the correct ballot is being counted.
- 4 Challenged ballots should be stored separately during the election process and shall remain confidential until the 8th day after the election.
 - (Q) See Eligibility on page 47.

Track ballot statistics

When the county certifies election results staff must count and record the number of:

- → Ballots returned by USPS
- → Ballots received over the counter
- → Ballots received from dropsites
- → Ballots forwarded to other counties
- → Ballots returned unsigned
- → Ballots returned by email
- → Ballots returned by fax and
- → Ballots returned undeliverable

Within 48 hours of receipt and NLT 3 business days after election

Transfer return ballot envelopes belonging to other Oregon counties

Minimum recording standards of ballots received for any other Oregon counties include:

- 1 Date stamping the date received on each return envelope or indicating if received on time or too late for election.
- 2 Maintaining a log recording the date, county and number transmitted.
- **3** Faxing or emailing the other counties of method of delivery and number of ballots being transferred.
- 4 Mailing or delivering voted ballots (such as UPS, Priority Mail, FedEx, Click N Ship, etc.) with notification to the home county.
 - All voted ballots delivered to a county must be forwarded as soon as possible but no later than the 3rd business day following the election.
- **i** Take no action and do not count other states' ballots cast by Oregon voters.

Precinct Sort

If a vote tally system requires sorting to produce results by precinct, sort return identification ballot envelopes by precinct prior to opening, inspecting and tallying the ballots.

Reception, Signature Verification and Sorting (cont.)

After mailing ballots

Check for valid signatures

- 1 When a ballot has been returned by the voter the signature on the return identification ballot envelope is compared to the signature on the voter's most current registration record.
 - if the return identification ballot envelope is unsigned the ballot is only accepted if the elector provides a signature either by signing the return identification envelope or by providing the no signature attestation form.
- 2 If the signature does not match the most current registration record review all signatures contained in the registration record in OCVR to determine the validity of the signature. Power of attorneys may not sign the return identification envelope for a voter.
- **3** If the signature verification clerk is able to determine that the same person signed the return identification ballot envelope with a voter registration record that has been scanned into OCVR, the ballot may be processed.

Evaluating Signatures

The following characteristics and procedures shall be utilized by a county or state elections official to evaluate signatures to determine whether the signature matches or does not match the signatures contained in the state voter registration record.

- 1 Agreement in:
 - → Style and general appearance, including:
 - ✓ Basic construction
 - ✓ Skill
 - ✓ Alignment
 - ✓ Fluency
 - ✓ General uniformity and consistency between signatures
 - → Proportions of individual letters
 - ✓ Height to width
 - ✓ Heights of the upper to lower case letters
- 2 Irregular spacing, slants, or sizes of letters are duplicated in both signatures.
- **3** General traits and agreement of the most distinctive, unusual traits of the signatures.
- 4 Only a signature possessing obvious and predominantly matching characteristics with the signatures in the voter registration record may be reviewed and determined to be a match by a single county elections official.
- 5 A signature possessing one or more distinctive dissimilarities from the signatures in the voter registration record shall be reviewed by at least two different county elections officials before it is accepted as a matching signature or rejected as a non-matching signature.
- **6** A single distinctive trait is insufficient to conclude that the signatures are by the same writer. There must be a combination or cluster of shared characteristics. Likewise, there must be a combination or cluster of dissimilarities to conclude that the signatures may be by different writers.
- 7 When evaluating signatures elections officials may review broad characteristics used to evaluate an entire signature as a unit or they may narrow the scope of their examination to that of specific letters within a signature.

See Appendix 13, Evaluating Signatures, for a list of characteristics for consideration when evaluating an entire signature as a unit and a list of characteristics for consideration when narrowing the scope of the examination to specific letters or combinations of letters.

Opening Return Identification Ballot Envelopes

NST 7 days before election

Begin opening the return identification ballot envelopes

Rev. September 2018

Once signature verification is completed and ballots have been sorted, begin opening the return identification ballot envelopes.

- 1 Process ballots from only one precinct or batch at any one workstation at a time.
- 2 OCVR will keep a record of the number of return identification ballot envelopes accepted.
 - → Counts may be automated if sorting equipment is being used.
- **3** Once the ballots have been removed from the return identification envelopes count the ballots.
- **4** May begin scanning ballots if the county has received approval from the Secretary of State as required in OAR 165-007-0310.

Staffing

Election personnel opening envelopes, preparing ballots for counting and tallying votes may not be a candidate who is listed on the ballot or a relative of a candidate on the ballot in that particular election.

- \bigcirc See Election personnel on page 5 for definition of relative.
- 1 Each board member must sign an oath prior to processing ballots at each election.
- 2 Opening boards must be composed of a minimum of two members, not all of the same political party.
- 3 A record must be maintained of all board members, including each member's:
 - → Political party affiliation
 - → Oath
 - → Board assignments
 - ✓ Consider maintaining a log of which boards process which precincts or batches.
- The county elections official must provide written procedures and training prior to each election to ensure consistent application of state and local policies regarding all aspects of ballot processing receipt, signature verification, opening/inspecting and tally.

Opening Boards

- There shall be no lead pencils or blue or black pens at any table where election workers are opening ballots or are working with ballots that have been removed from their envelope.
- The only writing devices that are permitted at a table are those with a distinctive marking color that is not commonly used by voters on ballots.
- 1 Process one precinct or batch at a time at any one workstation.
- 2 Open the return identification ballot envelope and remove the secrecy envelope containing the voted ballot.
 - → If the return identification ballot envelope was sealed or unsealed and contains a ballot with or without a secrecy envelope, continue processing while maintaining the secrecy of the ballot
 - → If there is another signed return identification ballot envelope inside (with a ballot inside of it), remove and forward inner return envelope to be logged and examined as a separate returned voted ballot.

Opening Return Identification Ballot Envelopes (cont.)

NST 7 days before election

- 3 Open the secrecy envelope and remove the voted ballot.
 - → If there is no ballot enclosed, log as an empty ballot envelope or refer to the election supervisor for instructions.
 - → If the ballot is from a different election, reject the ballot.

Rev. September 2018

- → If there are two voted ballots for this election enclosed in one envelope and only one signature on the return identification envelope reject both ballots.
- 4 Place rejected ballots in the appropriate envelope/container.
- If other material or notations are included on or with the returned ballot and have a bearing on the vote cast, attach the material to the ballot and send to the duplication board.

Ballot Inspection Process

NST 7 days before election

Ballot inspection board



(**v**) ORS 254.470(8), 254.505



There shall be no lead pencils or blue or black pens at any table where election workers are opening ballots or are working with ballots that have been removed from their envelope.

The only writing devices that are permitted at a table are those with a distinctive marking color that is not commonly used by voters on ballots.

- 1 The object of ballot inspection is to ensure:
 - → All ballots are machine-readable.
 - → Voter's actual vote will be recorded accurately.
 - ✓ If the ballot has damage or defects that would cause problems in tallying, duplicate as directed in this rule.
 - (i) In all cases inspection boards must determine whether ballots should be counted, rejected or duplicated.
- 2 Inspect all ballots to determine voter intent.
 - → The responsibility for determining voter intent lies with the inspection board, under the supervision of the county elections official.
 - → Ensure that a team of at least two board members not of the same political party works together to determine voter intent.
 - (i) In counties using digital vote tally systems, ballot inspection and resolution is performed on a computer. A team of at least two board members not of the same political party is still required to work together to determine voter intent.
- 3 Any extraneous marks, such as names, signatures or initials of the voter should be disregarded unless they have a bearing on the vote cast.
 - Ballots shall be rejected if a write-in is voted using a rubber stamp, sticker or another marking device, except writing which bears the name of a person and is used to vote for a person whose name is not on the printed ballot.
- 4 If ballots are counted by precinct, process ballots one precinct at a time at any one workstation.
- 5 All rejected ballots must be accounted for on log sheets or as directed by the county elections official and placed in the appropriate envelope/container.
- (Q) See guidelines for staffing in the Opening Return Identification Ballot Envelopes section on page 30.

Inspecting

- 1 Check for questionable marks and write-in votes during the same inspection. Questionable marks are:
 - → Marks that cannot be read by the ballot tally equipment
 - → A checkmark or an X in the voting area
 - → Voting area completed too lightly
 - → Voter's choice not marked in the voting area
 - → Extraneous marks made in the header code, clock areas or other scanned areas
 - → Marks indicating the voter's change of mind; and/or
 - → Comments marked in the voting area

Ballot Inspection Process (cont.)

NST 7 days before election

- 2 Inspect entire ballot and sort into appropriate stacks:
 - → Clearly marked machine-readable ballots (they can be placed in the container, ready for tallying)
 - → Ballots with questionable marks
 - → Ballots with write-ins with oval or box not completed
 - → Ballots that must be enhanced
 - → Ballots that must be duplicated

Determining voter intent



ORS 254.505

- 1 If the inspection board agrees on the voter's intent, the ballot should be enhanced or duplicated in the manner reflecting the voter's intent and the enhanced or duplicate ballot tallied.
 - → If it is possible to enhance the ballot, use the enhancement process.
 - → If enhancement is not possible, duplicate the ballot.
- 2 If the inspection board cannot determine the voter's intent, the ballot should not be duplicated but processed as is.
 - Voter intent in any single contest may not be determined based upon a pattern of partisan voting on the ballot.
- **3** For digital computer adjudication processes, the board must agree on the voter's intent. The digital choices must be recorded identifying the team.
- **4** Any time a note is utilized to determine voter intent, the ballot must be duplicated or enhanced.
 - → All received parts must be assigned a tracking number and kept in the event of a recount.
- **5** Follow instructions for duplicating a ballot to reflect the intent of the voter.
 - → Place duplicate number on all associated pieces.
 - → Store together in the appropriate envelope/container.
- 6 If a note is included that is not relevant to voter intent, do not retain the note.

Enhancing

Questionable marks may require that the ballot be duplicated/enhanced.

- 1 Election personnel process the ballots to be enhanced making them machine-readable and reflecting the voter's intent by:
 - → Placing enhanced mark on the ballot, ensuring that the ballot can be identified as enhanced.
 - → Marking the voting area in a manner instructed by the county elections official for questionable marks.
 - → Placing enhancement, when appropriate, over questionable marks that affected ballot readability (must be removable for recount purposes).
- 2 Enhanced ballots are added to the ballots in the container ready for ballot counting.

Questionable marks may also be digitally enhanced

- 1 Election personnel process the ballots in the digital format.
 - → the original ballot will be left as is; and
 - → the digital choices will reflect the voter's intent.

2 The system must retain a log of the personnel/team who captures the digital change.

Machine-rejected defective ballot resolution

- 1 Machine-rejected ballots are defective ballots that are not machine-readable, including:
 - → Ripped or torn ballot
 - → Ballot voted with an instrument that cannot be read by the machine
 - → Ballot with extraneous marks within the read head path
- **2** These ballots are out-stacked while the machine is in standard tally mode and may not have been previously caught by inspection boards.

Continued next page.

Ballot Inspection Process (cont.)

NST 7 days before election

Machine-rejected defective ballot resolution

- **3** Ballots that are not machine-readable must be re-inspected.
 - → The inspection process should consist of at least two election board members who are not members of the same political party.
- **4** If the vote tally system requires sorting by precinct at any one workstation, then elections personnel will only inspect one precinct of unread defective ballots at a time.
- (Q) See Enhancing on page 33 and Duplication on page 34.

Duplication

- 1 Duplication boards, regardless of the vote tally system used, process ballots requiring duplication, making a duplicate machine-readable ballot that reflects the voter's intent.
 - → Duplicating and proofing must be done by at least two election personnel who are not members of the same political party.
 - → Each worker must initial both ballots.
 - → If the county elections official uses duplication teams with unique team identification numbers both the original defective ballot and the duplicated ballot must have the team's identifying number on it.
 - → The county elections official must keep a record of each team identifying number and must clearly record the name of each team member.
- 2 Sort by ballot style if there are multiple ballot styles for the precinct.
 - → Select the appropriate blank ballot style that matches the ballot to be duplicated.
- **3** Clearly indicate on the ballots which ballot is the defective original ballot and which ballot is the duplicate ballot.
 - → Do not place Duplicate stamp in read head path or voting area.
- **4** Assign a matching number to the original and duplicate ballot and to any other material bearing on voter intent.
 - → The number can only be used once in a given precinct (unless sorted by batch).
- **6** If other material is included with the ballot or is attached to the secrecy envelope, inspect to determine if it has bearing on voter intent.
 - → If the material has bearing, duplicate the ballot as necessary and place original ballot and the material in the appropriate envelope/container for that precinct.
 - → If the material has no bearing, discard the material.
- 7 One board member or team duplicates the entire ballot accurately reflecting the voter's intent and initials both ballots.
- **8** The second board member or team proofs the duplicate ballot against the original defective ballot, initials both ballots and places the original defective ballot in the appropriate envelope/container for that precinct or batch processing.
- 9 The duplicate ballot is added to ballots in the carrier for ballot tallying.
- 10 If it is necessary to duplicate a duplicated ballot because the duplicate ballot becomes damaged, duplicate from the original ballot using the same tracking number. Use a control log to track the assigned numbers.

Ballot Inspection Process (cont.)

Examples

Two (or more) voting areas have been marked and one mark has been erased, but enough residue is left that the scanner may read an overvote.



No (erasure has been done)

Enhance, resolve (white sticker) the erasure so that the scanner only detects one vote. Duplicate the ballot, if necessary, to reflect only the dark vote.

One response is indicated with a heavy line or dark oval and a second response is marked with a narrow line or pale oval, but no erasure has been attempted.

Yes

No (erasure has not been done)

Since there is no attempt to erase either mark, leave as is and allow scanner to tally as an overvote.

The voting area has been completed for one response and a dot or partially completed voting area is marked for the other.



No

Mark may or may not have some erasure— usually there is none. Enhance, resolve or duplicate the ballot to eliminate the overvote due to the partial mark or dot.

The voting area has not been marked, but the response is circled.



Enhance or duplicate the ballot by completing the voting area beside the circled vote.

Enhancement cannot permanently obscure the original marks of the voter. Sometimes duplication is necessary because the circle overlaps the voting area.

Continued next page.

Ballot Inspection Process (cont.)

Examples

The voting area has not been marked but there is a connective line between the response and the voting area to indicate the vote.



Enhance or resolve the ballot by completing the voting area beside the indicated response.

More than one voting area has been completed, but a word or mark is used to Indicate the correct vote.



Duplicate or enhance the ballot to correct the overvote so that the correct vote can be counted.

A word has been used to indicate the vote instead of completing the voting area.



Duplicate or enhance the ballot, completing the voting area for the indicated vote.

The entire response area for a contest is crossed out.



Duplicate or enhance the ballot, as voter intent is not clear.

Corrections are made with liquid white-out.



Enhance or duplicate the ballot to eliminate the overvote due to the white-out.

Ballot Counting

NST 7 days before election

Early scanning



ORS 254.074, 254.478, 260.705

In accordance with a security plan approved by the Secretary of State, county elections officials may begin scanning ballots into a vote tally system but are prohibited from making public the results of votes from any precinct until after 8 pm Election Day.

Preparatory test



ORS 246.565(3)

- 1 Conduct preparatory test of the vote tally equipment for logic and accuracy to ensure that each ballot style correctly tallies in each precinct for each contest.
- 2 Note in the maintenance log any maintenance performed during the period that occurs after the preparatory test and before the final public certification test.
- 3 Use the current election ballots for the test deck.

Public certification



ORS 254.235

- 1 Conduct a public certification test using a selection of precincts, ballot formats and electoral districts from the preparatory test.
- 2 Send notice of time and place of the test to political parties that have requested notification.
 - → One Representative of each party and each nonpartisan candidate or their designated representative is entitled to be present.

Immediately prior to scanning any ballots

Repeat public certification



ORS 254.485

Repeat public certification test of vote tally equipment before scanning any ballots if you have not started scanning ballots seven days prior to the election.

→ Observers may be present.

Counting ballots

- Begin counting ballots.
 - → Transport ballots to the count center in a sealed container if located in a separate building.
- 2 Once ballot counting begins, tally all ballots before ending Election Day count.
 - → The Election Day count need not include:
 - ✓ Machine-rejected ballots
 - ✓ Challenged ballots
 - ✓ Write-ins
 - ✓ Ballots in provisional envelopes
 - ✓ Ballots from other counties
 - ✓ Reissued ballots
 - ✓ Replacement ballots
- The post 8 pm Election Day tally in any county may only be suspended with prior approval of the Secretary of State in an emergency situation.

Ballot Counting (cont.)

Write-in processing

(**v**) ORS 254.500, 254.505(1)

This section describes the general procedures for processing write-in ballots. Following are examples to illustrate processing write-in votes for all counties and vote tally systems.

- 1 If it can be ascertained from the ballot for whom the vote was intended it should be counted.
 - → Election boards shall disregard misspelling or abbreviations of the names of candidates if it can be ascertained from the ballot for which the vote was intended.
 - → This does not allow for counting write-in names consisting of initials, as an initial can stand for any number of names. For example, Bob Smith and Robert Smith might be tallied together. R Smith should not be added into either Bob or Robert but should instead be tallied on its own.
- 2 Follow the enhancing and duplicating instructions from the previous pages, when necessary, for all write-in examples.

write-in

Examples

No candidate name written-in, but, voting area is marked and no other candidate is selected

Charles Montgomery Burns > Edna Krabappel Luann Van Houten

When the write-in line is blank, but the box is marked on the paper ballot or the voting area is marked on the optical scan ballot, the vote is counted as an undervote.

Paper Ballot

✓ Ignore write-in marks and tally as an undervote.

Scanning Ballot

✓ Enhance, resolve or duplicate the ballot so the vote is counted as undervote.

If a full recount is conducted, any undervotes that made their way into the write-in pool can be identified and recategorized.

A candidate is selected and no name is written-in, but, voting area is marked.

Cecil Terwilliger

Selma Bouvier

Kent Brockman

write-in

When a candidate is selected and the write-in mark is also filled in, the vote is counted for the selected candidate. It is not an overvote because no name is written-in.

Paper Ballot

✓ Ignore write-in marks and tally as a vote for the selected candidate.

Scanning Ballot

✓ Enhance, resolve or duplicate the ballot so the vote is counted as a vote for the selected candidate.

Examples

Ballot Counting (cont.)

A re	eal or t	fictitious name is written-in.			
•	\bigcirc	Charles Montgomery Burns		\bigcirc	Charles Montgomery Burns
	\bigcirc	Edna Krabappel		\bigcirc	Edna Krabappel
	\bigcirc	Luann Van Houten		\bigcirc	Luann Van Houten
	When compl requir	Homer J. Simpson write-in a real or fictitious name is written-in, eted, the vote is counted as a write-in ed to place a mark in the voting square	. OR	ether or RS 254.1	45(8) states that the elector is not
→	officia may b If a no the ap	write-in is Mickey Mouse, Thomas Cru I validates no such active or inactive vo e abstracted as miscellaneous or as a con-registered candidate receives the mapropriate special district indicating the twill indicate whether the candidate is	oter cand ajor e ca	is regist didate. Fity of vendidate	stered by that name, the write-in otes, that name may be certified to 's status. ORS 255.295(2) states the
✓	If the	Ballot name of a candidate is written-in, the vote as a write-in.	✓	If the e	ing Ballot name of a candidate is written-in, ce or duplicate the ballot so that te is counted as a write-in.
A ca	andida	te is selected and a name is written-in			
		Cecil Terwilliger			Cecil Terwilliger
,	\bigcirc	Selma Bouvier		\bigcirc	Selma Bouvier
	\bigcirc	Kent Brockman		\bigcirc	Kent Brockman
		<u>Patty Bourier</u> write-in			<u>Patty Bouvier</u> write-ir
	Board	andidate is selected and a different na d may make a different determination		is writt	en-in, it is counted as an overvote.
✓	If corr	Ballot esponding write-in mark is not eted, count as an overvote.	✓	If corr	ing Ballot esponding write-in mark is not eted, enhance vote so it is counted overvote.
	write	-in line contains a name that is the san	ne a	s the o	ne that is printed on the ballot for
		Barney Gumble			
•		barriey durible			
•		Timothy Lovejoy			
•		·			
,		Timothy Lovejoy			
The	ovote	Timothy Lovejoy Ginger Flanders			

candidate printed on the ballot.

Ballot Counting (cont.)

area is completed so the vote is count as a vote for the selected candidate. Comments written-in, including none of the above and no candidate is selected. Gil Gunderson Robert Terwilliger Moe Szyslak None of the above write-in If the comment does not include a name, the vote is not valid as cast. This vote is counted an undervote, whether the corresponding mark is completed or not. Paper Ballot Scanning Ballot ✓ Ignore write-in marks and tally as an undervote. or ✓ Allow the ballot to be counted as write but tally as undervote if write-ins are tallied.	Examples	The printed candidate is selected AND the same name is written-in.					
Ginger Flanders Barney Gumble write-in The vote is counted as one vote for the selected candidate. It is NOT an overvote. Paper Ballot Scanning Ballot Tally as a vote for the selected candidate. Comments written-in, including none of the above and no candidate is selected. Gil Gunderson Robert Terwilliger Moe Szyslak None of the above write-in If the comment does not include a name, the vote is not valid as cast. This vote is counted an undervote, whether the corresponding mark is completed or not. Paper Ballot ✓ Ignore write-in marks and tally as an undervote. Or ✓ Allow the ballot to be counted as write but tally as undervote if write-ins are tallied. The write-in line contains a name that is the same as the one that is printed on the ballot for that office. Donald J. Trump/Mike Pence							
The vote is counted as one vote for the selected candidate. It is NOT an overvote. Paper Ballot ✓ Tally as a vote for the selected candidate. ✓ Enhance, resolve or duplicate if the voarea is completed so the vote is count as a vote for the selected candidate. Comments written-in, including none of the above and no candidate is selected. ✓ Gil Gunderson Robert Terwilliger Moe Szyslak None of the above write-in If the comment does not include a name, the vote is not valid as cast. This vote is counted an undervote, whether the corresponding mark is completed or not. Paper Ballot ✓ Ignore write-in marks and tally as an undervote. ✓ Allow the ballot to be counted as write but tally as undervote if write-ins are tallied. The write-in line contains a name that is the same as the one that is printed on the ballot for that office. ✓ Donald J. Trump/Mike Pence							
The vote is counted as one vote for the selected candidate. It is NOT an overvote. Paper Ballot ✓ Tally as a vote for the selected candidate. ✓ Enhance, resolve or duplicate if the voarea is completed so the vote is count as a vote for the selected candidate. Comments written-in, including none of the above and no candidate is selected. Gil Gunderson Robert Terwilliger Moe Szyslak None of the above write-in If the comment does not include a name, the vote is not valid as cast. This vote is counted an undervote, whether the corresponding mark is completed or not. Paper Ballot ✓ Ignore write-in marks and tally as an undervote. ✓ Allow the ballot to be counted as write but tally as undervote if write-ins are tallied. The write-in line contains a name that is the same as the one that is printed on the ballot for that office. Donald J. Trump/Mike Pence		Barney Gumble write-in					
Paper Ballot ✓ Tally as a vote for the selected candidate. ✓ Enhance, resolve or duplicate if the vo area is completed so the vote is count as a vote for the selected candidate. Comments written-in, including none of the above and no candidate is selected. Gil Gunderson Robert Terwilliger Moe Szyslak None of the above write-in If the comment does not include a name, the vote is not valid as cast. This vote is counted an undervote, whether the corresponding mark is completed or not. Paper Ballot ✓ Ignore write-in marks and tally as an undervote. or ✓ Allow the ballot to be counted as write but tally as undervote if write-ins are tallied. The write-in line contains a name that is the same as the one that is printed on the ballot for that office. Donald J. Trump/Mike Pence							
 ✓ Tally as a vote for the selected candidate. ✓ Enhance, resolve or duplicate if the voarea is completed so the vote is count as a vote for the selected candidate. ✓ Gil Gunderson ✓ Robert Terwilliger ✓ Moe Szyslak ✓ None of the above write-in If the comment does not include a name, the vote is not valid as cast. This vote is counted an undervote, whether the corresponding mark is completed or not. Paper Ballot ✓ Ignore write-in marks and tally as an undervote. ✓ Enhance, resolve or duplicate so vote is counted as undervote. ✓ or ✓ Allow the ballot to be counted as write but tally as undervote if write-ins are tallied. The write-in line contains a name that is the same as the one that is printed on the ballot for that office. ✓ Donald J. Trump/Mike Pence 							
Gil Gunderson Robert Terwilliger Moe Szyslak None of the above write-in If the comment does not include a name, the vote is not valid as cast. This vote is counted an undervote, whether the corresponding mark is completed or not. Paper Ballot Scanning Ballot Ignore write-in marks and tally as an undervote. or Allow the ballot to be counted as write but tally as undervote if write-ins are tallied. The write-in line contains a name that is the same as the one that is printed on the ballot for that office. Donald J. Trump/Mike Pence			Enhance, resolve or duplicate if the voting area is completed so the vote is counted				
Moe Szyslak None of the above write-in If the comment does not include a name, the vote is not valid as cast. This vote is counted an undervote, whether the corresponding mark is completed or not. Paper Ballot Scanning Ballot ✓ Ignore write-in marks and tally as an undervote. ✓ Allow the ballot to be counted as write but tally as undervote if write-ins are tallied. The write-in line contains a name that is the same as the one that is printed on the ballot for that office. Donald J. Trump/Mike Pence		Gil Gunderson Robert Terwilliger Moe Szyslak None of the above write-in If the comment does not include a name, the vote is not valid as cast. This vote is counted as					
Moe Szyslak None of the above write-in If the comment does not include a name, the vote is not valid as cast. This vote is counted an undervote, whether the corresponding mark is completed or not. Paper Ballot Scanning Ballot ✓ Ignore write-in marks and tally as an undervote. ✓ Enhance, resolve or duplicate so vote is counted as undervote. or ✓ Allow the ballot to be counted as write but tally as undervote if write-ins are tallied. The write-in line contains a name that is the same as the one that is printed on the ballot for that office. Donald J. Trump/Mike Pence							
If the comment does not include a name, the vote is not valid as cast. This vote is counted an undervote, whether the corresponding mark is completed or not. Paper Ballot ✓ Ignore write-in marks and tally as an undervote. ✓ Allow the ballot to be counted as write but tally as undervote if write-ins are tallied. The write-in line contains a name that is the same as the one that is printed on the ballot for that office. ✓ Donald J. Trump/Mike Pence							
If the comment does not include a name, the vote is not valid as cast. This vote is counted an undervote, whether the corresponding mark is completed or not. Paper Ballot ✓ Ignore write-in marks and tally as an undervote. ✓ Allow the ballot to be counted as write but tally as undervote if write-ins are tallied. The write-in line contains a name that is the same as the one that is printed on the ballot for that office. ✓ Donald J. Trump/Mike Pence							
Paper Ballot ✓ Ignore write-in marks and tally as an undervote. ✓ Allow the ballot to be counted as write but tally as undervote if write-ins are tallied. The write-in line contains a name that is the same as the one that is printed on the ballot for that office. ✓ Donald J. Trump/Mike Pence							
✓ Ignore write-in marks and tally as an undervote. ✓ Enhance, resolve or duplicate so vote is counted as undervote. ✓ Allow the ballot to be counted as write but tally as undervote if write-ins are tallied. The write-in line contains a name that is the same as the one that is printed on the ballot for that office. ✓ Donald J. Trump/Mike Pence							
undervote. or ✓ Allow the ballot to be counted as write but tally as undervote if write-ins are tallied. The write-in line contains a name that is the same as the one that is printed on the ballot for that office. Donald J. Trump/Mike Pence		Paper Ballot	Scanning Ballot				
that office. Donald J. Trump/Mike Pence		_	or ✓ Allow the ballot to be counted as write-in, but tally as undervote if write-ins are				
		The write-in line contains a name that is the same as the one that is printed on the ballot for that office.					
Hillary Clinton/Tim Kaine		Oonald J. Trump/Mike Pence					
		Hillary Clinton/Tim Kaine					

Because the write-in candidate is the same as a printed candidate, the vote is counted as a vote for the printed candidate.

Paper Ballot

✓ Tally as a vote for the selected candidate printed on the ballot.

<u>Donald J. Trump</u> write-in

Jill Stein/Ajamu Baraka

Scanning Ballot

Enhance, resolve or duplicate so the vote is counted as a vote for the selected candidate printed on the ballot. The write-in line contains a name that is different than the one that is printed on the ballot for that office.



Donald J. Trump/Mike Pence Hillary Clinton/Tim Kaine Jill Stein/Ajamu Baraka <u>Tim Kaine</u> write-in

The vote is counted as a vote for the write-in candidate.

Paper Ballot

Tally as a vote for the write-in candidate.

Scanning Ballot

✓ Enhance, resolve or duplicate so the vote is counted as a vote for the write-in candidate.

The write-in line contains a name that is not the same as the one that is printed on the ballot for that office.

Donald J. Trump/Mike Pence

Hillary Clinton/Tim Kaine

Jill Stein/Ajamu Baraka

<u>Clinton</u> write-in

The vote is counted as a vote for the candidate because you cannot determine who the write-in vote is intended for.

Paper Ballot

Scanning Ballot

Tally as a vote for the selected candidate.

Enhance, resolve or duplicate so the vote is counted as a vote for the selected candidate printed on the ballot.

Special Handling

Special ballots

Federal Contest Only



ORS 247.410-247.435

A person who moves:

- 1 To Oregon less than 20 days before the election and is qualified to register may vote in the election for US President or US President/Vice President, if the person did not vote in another state for the same office during the 6 months immediately preceding.
 - → The ballot shall be marked Federal Only.

Rev. September 2018

- → An eligible voter must appear in the office of the county elections official and complete form SEL 525.
 - (Q) See Appendix 10, Sample Federal Only Ballot Request Form, SEL 525.
- In each circumstance validate the qualifications of the voter prior to counting the ballot.

Provisional ballots



ORS 254.408

Provisional ballots are issued to voters when eligibility cannot be determined.

Eligibility Cannot be Confirmed

- 1 Have the voter fill out a (provisional) registration card.
- 2 Confirm whether the voter has already voted and whether the voter meets eligibility requirements of state and/or federal law.
- **3** Process the ballot in the correct precinct after the voter's eligibility is confirmed.
 - → If the voter voted an incorrect ballot style or party ballot but the voter is eligible to vote, duplicate eligible votes onto the correct ballot.
- i The county elections official may challenge any ballot pursuant to ORS 254.415.

Multiple ballots

Reissued/ supplemental ballots

More than one ballot may be issued by a county elections official without direct knowledge of the elector in the circumstances listed below. **Examples include:**

- → Changing party status in Primary Election
- → Requesting party ballot by NAV, when appropriate, in Primary Election
- → Changing address, same ballot style
- → Changing address, different ballot style



Always flag the individual voter's file that more than one ballot was issued.

Multiple ballots

Error with original ballot

If there is an error with the original ballot the county elections official may reissue a ballot or issue a supplemental ballot. A returned ballot should be processed and counted in the following manner:

- → If only the original ballot is returned, duplicate and count the ballot only for eligible contests.
- → If two ballots are returned, count the reissued ballot.
- → If only the reissued ballot is returned, count the reissued ballot.
- 🚺 The elector may only receive a new ballot reflecting an address change. Elector cannot receive a new ballot for a party change after the 21st day before the Primary Election.
- Include elector in 50% eligibility pool. Only applies to March and September elections.

Party update received before registration deadline

- 1 When an update is received before 21 day party registration deadline changing the voter's political party registration information or a NAV request (if applicable) after the initial ballot labeling process is completed a reissued ballot will automatically be mailed.
- 2 A returned ballot should be processed and counted in the following manner:
 - → If only one ballot is received and the ballot label matches most current information submitted by the voter, count the ballot.
 - → If only one ballot is received and the ballot label does not match most current information submitted by the voter, duplicate only eligible contests reflecting most current information.
 - → If two ballots are returned, process and count the ballot reflecting the information on the most current registration record or most current information submitted by the voter.



Postmark does not apply for NAVs requesting a party ballot. The request must be received no later than 5 pm on the 21st day prior to the Primary Election.

Voter change of address



(V) ORS 247.563

- 1 When a voter updates their address after the initial ballot labeling process is complete the county elections official will automatically reissue and mail a ballot through the 5th day before the election.
- 2 A returned ballot should be processed and counted in the following manner:

Update is within the same county

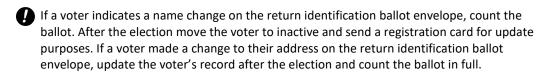
- → If 1st ballot is returned, hold until after Election Day to make sure 2nd ballot is not returned.
- → If 2nd ballot is not returned, inactivate 2nd ballot in OCVR.
- → Make 1st ballot active in OCVR and count ballot as is (in accordance with NVRA).
- → If 2nd ballot is returned, count as is.

Update in different Oregon county (B)

- → If ballot is returned to County A, County A should hold until after Election Day to make sure 2nd ballot is not returned to County B.
- → If 2nd ballot is not returned, contact County B and have County B inactivate ballot.
- → County A re-activates 1st ballot and counts as is (in accordance with NVRA).
- → If 2nd ballot is returned to County B, count as is.

Multiple ballots

- 3 If the address update is received after the 5th day before the election process the ballot as is and count the entire ballot.
- (i) Include the voter in the correct eligibility pool for March and September elections.



Replacement ballots



ORS 254,470

- 1 A replacement ballot is issued when requested by phone, in writing, or in person because the original ballot was:
 - → Destroyed
 - → Spoiled
 - → Lost
 - → Not received
- 2 A replacement ballot may be mailed with a letter of explanation in the following situations:
 - → A voter returns an empty return identification ballot envelope.
 - → The voter is identified, but did not return the voted ballot in the return envelope.
 - → The ballot is returned damaged (e.g. a postal processing machine has torn the ballot).
- 3 Upon request for a replacement ballot, the county elections official must:
 - → Verify the registration of the elector and ensure that the elector has not voted another ballot.
 - → Issue the replacement ballot by mail or other means.
 - The elections official need not mail a replacement ballot to an elector after the 5th day before the election date. However, the ballot shall be made available in the election office until 8 pm on Election Day.
- **4** The county elections official marks the envelope as a replacement ballot in one of the following ways:
 - → Specially printed Replacement Ballot return envelope
 - (Q) See Appendix 3, Sample Replacement Ballot Envelope, Specially Printed.
 - → With a rubber stamp or gummed label on an existing ballot return envelope adding additional voter attestation
 - See example in Appendix 4, Sample Replacement Ballot Envelope, Rubber Stamp.
 - → Any other indication on the outside envelope, accompanied by a separate attestation form
- 5 If the voter returns two ballots, count only the first ballot received and refer the elector to the Secretary of State's office if it is clear that the person was intentionally committing fraud as a potential election law violation. ORS 260.715.
- These types of violations are criminal in nature therefore; the return identification envelope signed by the elector must be kept for 5 years. Make a copy of the return identification envelope for your records and send the original return envelope to the Secretary of State Elections Division.
- The elector must complete and sign a replacement ballot request form SEL 112 or sign the special printed replacement ballot return envelope before the ballot can be counted.

Signatures

Unsigned envelopes



ORS 253.510, 253.690, 254.431

If the ballot is returned in an unsigned envelope, the county elections official will:

- 1 Notify the voter that the ballot cannot be accepted unless the envelope is either signed or the voter provides their signature on the attestation form no later than 14 days after the election.
- 2 Have the voter sign the return identification ballot envelope at the elections office.
 - → A signature may not be faxed or emailed except by military and overseas voters.
- (i) Counties should not inactivate a voter due to an unsigned return identification ballot envelope.
- Unsigned ballots are handled as a special challenged ballot and are kept confidential until the 8th day after the election.

Two signatures on one return identification ballot envelope

- 1 If more than one ballot is returned and both voters from the same household signed the return envelope verify that the signatures match the voters' registration records and count both ballots.
 - → Place the other voters label on the return identification envelope. Refer to county elections official for further review.
- 2 If signatures do not match the voters' registration records follow signature no match process below.
 - → Signatures must be resolved no later than 14 days after the election if not resolved reject both ballots.
- $oxed{i}$ If two ballots are enclosed in one return identification ballot envelope but only one signature, both ballots are rejected.
- A replacement ballot cannot be issued because the voter has already cast a ballot.

Signatures that do not match the registration record



ORS 246.046, 254.426, 254.470(6), 260.715

- 1 An experienced deputized elections staff member must review all initially rejected signatures using the following criteria:
 - → Capital letters match
 - → Letters tail off alike
 - → Letter spacing is the same
 - → Space between signature and the line is the same
 - → Beginning and ending of signature
- 2 If the signature does not match the voter registration record:
 - → Send a challenge notice and a registration card to the voter indicating that the signature does not match. The challenge must be resolved no later than the 14th day after the
 - → If no response, place the voter into an inactive status after the 14th day after the
 - → Resolution requires voter providing sufficient proof in-person (or by mail with an updated registration card) reflecting the voter's signature.

Signatures

- 3 If the voter returns the registration card or provides sufficient evidence that the voter signed the return identification ballot envelope, count the ballot.
- 4 If the signatures on the return identification ballot envelope and the new registration record still do not match, do not count the ballot. The ballot is placed with the challenged ballots.
- 5 If the signature does not match the voter registration record and it appears another individual not from the same household has signed a different name on the ballot:
 - → Challenge the ballot.
 - → Contact the voter as soon as possible to determine the appropriate resolution. Resolution will not be possible after 8 pm on Election Day. Someone with power of attorney may not sign for a voter.
- **6** If the signature does not match the voter registration record and it appears that someone else within the same household may have signed the wrong return identification envelope:
 - → Contact the voter who did not have the opportunity to vote and ask if they would like to be sent a replacement. Ballot must be received by 8 pm on Election Day.
 - → Place the correct voter's information on the envelope. Do not cover up the original label. Verify the voter's signature and if it matches count the ballot in full.
 - → Consider household exception on all other ballots in the household.
 - → If there is not enough time to issue a replacement ballot count the ballot that was returned, giving voting credit to the person who signed.
 - i If this is a Primary Election and the voters within the same household are of different party affiliations and only one ballot was received process to ensure that the ballot enclosed is the ballot that the voter is eligible to vote. If it is not the correct ballot only count the contest that the voter is eligible to vote on.
- **7** After election, once all ballots are collected:
 - → Remove activity from label that was actually received as person did not vote.
 - Only ballots from the same household (same residential address) can be considered, crossed signatures from different households cannot be considered.
 - → All ballots must be received by 8 pm on Election Day.
 - → If all ballots are turned in no later than 8 pm, and the signatures match the voters' registration records count all ballots.
- **8** After the challenge period is over, the elections official may send a second letter to the elector indicating:
 - → Ballot was not accepted.
 - → New registration with signature is requested advising the voter that their registration has been moved to inactive status.
- 9 If the signature does not match the voter registration record and/or it appears that another individual has signed a different name on the return identification ballot envelope and you are unable to resolve the situation, refer to the Secretary of State's office as a potential election law violation.
- \bigcirc See Appendix 8, Sample Signature Verification Problems.

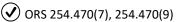
Returned mail

Sort undeliverables

- 1 Sort undeliverables for postal errors, office errors and various unique ballots (i.e. returned to us in our own envelopes) and remail corrected ballots.
- **2** Sort the ballots for processing:
 - → Deceased
 - → Temporarily away
 - → Change of mailing address
 - → New addresses in county
 - → New addresses out of county/state
 - → Moved left no address (MLNA), unable to forward, etc.
- 3 Processing is not required until after the election, but if a county should decide to process during the election, registration is kept up to date and helps resolve data entry and handling errors while there is still time to get a ballot to a qualified voter. ORS 247.298
- 4 In a 50% turnout election, process undeliverables in a manner to preserve eligibility determination.
- (Q) See Appendix 15, Undeliverable Ballot Matrix.

Envelopes

Return identification ballot envelopes from previous elections



If the voter returns a return identification ballot envelope during a scheduled election cycle for a previous election date:

- → Do not open the envelope
- → Place the return identification envelope with the rejected ballots
- Notification is not required since it is past the 14 days after the date of the previous election.

Voter update

Voter name change on return identification ballot envelope

- → If a voter indicates a name change on the return identification ballot envelope, count the ballot.
- → After the election move the voter to inactive and send the voter a registration card for update purposes.

Eligibility Process challenged ballots

- 1 Challenged ballots are those that are flagged:
 - → Because the county elections official questions whether the voter's eligibility has changed since last registering to vote

or

- → Because a voter challenges another voter's eligibility to vote
- 2 Challenges must be:
 - → filed in the elections office
 - → filed on the appropriate form SEL 535
- **3** Challenge forms should be attached to the appropriate ballot envelope.
 - → Research for eligibility of the voter as soon as practicable but no later than 14 calendar days after the date of the election.
- A voter's ballot may be challenged at any time before the ballot is removed from its return envelope for processing. Ballots containing no signature or signatures that do not match become public record on the 8th day after the election.

The county elections official completes the following steps in processing challenged ballots:

- 1 Flag the challenged voter's ballot until the challenge is resolved.
- **2** If a ballot is challenged under ORS 253.700 or 254.415 send the voter a challenge letter requesting information needed in order to determine eligibility.
- 3 Inform the voter that the ballot will not be counted unless the voter can demonstrate their eligibility no later than the 14th calendar day after the date of the election.
- **4** As soon as practicable, but no later than the 14th calendar day after the date of the election, determine whether the challenged ballot should be counted or if the voter has not resolved the challenge place the voter into an inactive status.
- 5 Tally only the contests for which the voter is qualified to vote for party affiliation changes only in the Primary Election.
- 6 If a challenged ballot is to be counted, the county elections official ensures that the challenge number is written on the ballot and is kept confidential. The ballot must include the challenge number so the ballot may be identified in any future contest of election.

Reminder: This does not apply to signatures that do not match the voter registration record or ballots return identification envelopes with no signature provided under ORS 254.431.

(Q) See Appendix 5, Vote by Mail Challenge Form, SEL 535.

Certification

NLT 3 business days after election

Forward any remaining return ballot envelopes belonging to other Oregon counties



(Q) See Transfer return ballot envelopes belonging to other Oregon counties on page 28.

NLT 14 days after election

Resolve outstanding ballot issues

- 1 Resolve all challenged ballots.
 - → Process eligible challenged ballots.

Before certification

- 2 Resolve all provisional ballots.
 - → Process eligible provisional ballots.

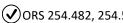
Upon completion of ballot count and before certification

Reconcile ballots

- 1 Compare the number of ballots processed to the return identification ballot envelope counts or computer voter history log for the precinct.
- 2 If the counts do not match, the county elections official reconciles the totals to resolve the discrepancies prior to certifying the election results.
- **3** Once ballots have been reconciled prepare abstracts to be delivered.

After ballots are counted and reconciled but before certification or vote tally system is shut down

Repeat public certification test of vote tally equipment () ORS 254.482, 254.525



- 1 Use the same selection of precincts, ballot formats and electoral districts as was performed at the Election Day public certification test.
- 2 Observers may be present.
- 3 Remember to distinguish in tally system maintenance log all maintenance performed after the preparatory test and before the final certification test.
- Log everything.
- Certify the results of the test.

NLT 20 days after election

File abstract of votes

File abstract of votes with the appropriate elections officials.

NLT 30 days after March and September elections

Determine voter turnout



OAR 165-007-0130

Determine voter turnout and issue certification of voter participation for ad valorem property tax measures requiring 50% turnout to be adopted.

Certification (cont.)

NLT 30 days after each election

Precinct level results and Ballot Count Report



(**V**) ORS 254.545(7)

Electronically transmit to the Secretary of State:

- → Results for each contest by precinct
- → Ballot Count Report

NLT 45 days after election

Post election notices of rejected ballot.

- 1 Notify the voter of the reason why the voter's ballot was not counted if the ballot was received by the 14th day after the election. The notice shall include:
 - → Reason the ballot was rejected
 - → Steps the voter can take to ensure that ballots in future elections will be counted.
- 2 Send a notice to:
 - → Any voter who has not previously been notified that the voter's ballot was not counted because the voter did not sign the return identification ballot envelope.
 - → A voter whose ballot was postmarked through Election Day and the ballot was received too late to be counted if the ballot was received within 14 days after the election.
- (Q) See Appendix 9, Sample Notice of Rejected Ballot.

Ballot Storage

After election

Seal and store ballots



OAR 166-150-0035

- 1 Store all ballots, including ballots received too late, provisional and challenged ballots.
- 2 Review Archive Retention Rules.
- **3** Store undeliverables and secrecy envelopes for 60 days after the last date to contest the election.
- 4 Store all other records of the election (working papers, all return identification ballot envelopes, and master list of voters) for 2 years.
- **5** Consider storing ballots by precinct for recount purposes.
- 6 Store ballots in secure sealed containers, or a locked secure ballot storage room, including:
 - → Ballots (voted, counted).
 - → Defective ballots (originals of duplicated ballots).
 - → Rejected ballot envelopes (passed signature verification but not counted for some other reason).
 - → Unaccepted ballot envelopes (did not get past signature verification step) challenged ballot forms (must remain confidential).

Glossary

Ballot Cast

A ballot that has been deposited into an official dropsite, the USPS mail or

submitted to the county elections office.

Challenged Ballot

Ballot that is held for further research because there is a question as to the voter's eligibility (such as questions regarding address) or because the signatures on the return identification ballot envelope and the registration record do not match.

County Elections Official

The county clerk or the county official in charge of elections.

Defective Ballot

Ballots that cannot be accurately tallied by the counting equipment unless enhanced or duplicated. These are found by the inspection boards or are identified by the ballot counting equipment.

Duplicate Ballot

A blank ballot onto which original votes are copied exactly for purposes of counting. A duplicate ballot is created when the original ballot is damaged or is not machine-readable and cannot be enhanced.

Duplication Board

Persons performing the task of duplicating ballots.

Effective Registration Date

The date the voter registration record was received by a county elections official, the Secretary of State, the Department of Transportation or any designated voter registration agency as described in ORS 247.208; the date it was received from the United States Postal Service; the date it was postmarked by the United States Postal Service, if applicable, or; the date information is entered into OCVR by the county elections official from updated information received from a change of address service endorsed by the United States Postal Service.

Enhance

The process of modifying an original ballot in order to make it machine-readable, or the process of digitally modifying the image to make it tally per voter's intent. The process includes darkening a vote area so the counting/scanning equipment can see the vote or enhancing a vote area so the counting equipment will not read an extraneous mark or an erasure as a vote. The alterations must be made so that the original ballot can be seen in the event of a contest of election.

HAVA ID Ballot

A ballot issued to a registrant new to Oregon who failed to provide the Department of Motor Vehicle or Social Security identification number required by the Help America Vote Act of 2002. The new registrant is not qualified to vote on federal offices until those requirements are met.

HAVA ID

Oregon driver license, social security number or valid photo identification, a paycheck stub, a utility bill, a bank statement, a government document showing name and current address, proof of eligibility under the Uniformed and Overseas Citizens Absentee Voting Act (UOCAVA) or the Voting Accessibility for the Elderly and Handicapped Act (VAEH).

Inspection Board

Persons who perform the task of inspecting ballots after the ballots are removed from the secrecy envelopes and before the ballots are counted.

Issue Date for VNC

The date entered into the system to print (now or later) the VNC, or the date a modification was made to the voter record that automatically caused a VNC to be sent. This is the date that shows on the VNC. The original date of registration does not appear on VNC.

Glossary (cont.)

OMV

Oregon Motor Voter makes voter registration automatic, shifting from an opt-in process to an opt-out process. The law eliminates the need to fill out the voter registration card for those with qualifying interactions at the DMV. Instead, eligible Oregonians will receive a mailing from the Oregon Elections Division explaining their options for registering to vote.

Machine-Rejected Ballot

Defective ballot that is not machine-readable, including a ripped or torn ballot, a ballot voted with an instrument that cannot be read by the machine or a ballot with extraneous marks within the read head path.

Master List

The names of all voters to who ballots were mailed. The list can be an electronic file from OCVR or hard copy.

Military/Overseas Elector

As defined in ORS 253.510 and 253.530 and the District of Columbia the spouse or dependent of a long term absent elector, a resident of this state absent from their place of residence and serving in or discharged 30 days or less from the United States Armed Forces or United States Merchant Marine; or the spouse or dependent of a long term absent elector living outside the territorial limits of the United States or the District of Columbia.

MOVE

Military and Overseas Voter Empowerment Act provides greater protections for service members, their families and other overseas citizens. It requires states to transmit absentee ballots to UOCAVA voters no later than 45 days before a federal election.

Non-Affiliated Voter (NAV)

An elector who has chosen not to be a member of any political party as indicated on the voter registration card.

Opening Board

Persons performing the task of removing ballots from the return identification and secrecy envelopes.

Observer

An individual(s) who has obtained prior approval from the county elections official in representing a candidate, measure, PAC, special interest group or Political Party or a member of the general public for the purpose of observing the election processes. These individuals are only to observe and may not at any time interfere or interact with elections staff while they are performing their duties and must direct any questions only to a designated supervisory staff person.

Original Registration Date

First date a voter registers in the state. This date is not modified after entry unless a clerical error is made at the time of entry.

Provisional Ballot

A ballot that is issued when the eligibility of the voter has not yet been determined.

Reissued Ballot

A ballot that is issued to a voter by the county elections official to correct an error in the printing or issuing of an original ballot. This ballot replaces the original ballot printed.

Rejected Ballot

Ballots that have passed signature verification but which cannot be counted because of other problems.

Glossary (cont.)

Replacement Ballot A ballot that is issued upon request from a voter when the original ballot

has been destroyed, spoiled, lost or not received by the voter.

Return IdentificationThe envelope issued by the county elections official for a particular election and used by the voter to return a voted ballot. Envelope displays voter's

and used by the voter to return a voted ballot. Envelope displays voter's name, address, precinct, ballot type and other pertinent information and

provides a place for voter to sign under oath.

Scrivener Error An error that may be corrected by oral evidence if the evidence is clear,

convincing, and precise.

Spoiled Ballot A ballot that cannot be counted because it is ruined in some way by the

voter. The county elections official can issue a replacement ballot for a spoiled ballot but replacement ballots must be voted and returned prior to

8 pm on Election Day.

Supplemental Ballot An <u>additional</u> ballot that is issued to voters due to a correction in or an

addition to the original ballot sent for that election.

Transaction DateThe date a modification of any kind is made to a voter record in the voter

registration module (other than a merge).

Unaccepted Ballot Ballots that are not processed beyond the step of signature verification.

Includes envelopes with no signature, signature does not match, ballots not returned in return identification ballot envelope. Ballot does not arrive

before 8 pm on Election Day.

UOCAVA Enacted in 1986, the Uniformed and Overseas Citizens Absentee Voting Act

protects the rights of service members to vote in federal elections regardless of where they are stationed. UOCAVA was expanded in 2009, when Congress passed the Military and Overseas Voter Empowerment Act.

Voided Ballot Removing the activity of receiving a cast ballot within OCVR. In select cases

a ballot that has been received by the county elections official should be considered void. In these cases, the original ballot should return to the sent

status in OCVR.

Voter Notification Card (VNC) A notice mailed to a new registrant or a voter who has updated their

registration. ORS 247.181

Voter Confirmation Card (VCC)A forwardable notice mailed to the elector whose registration appears to

be invalid and whose registration may need to be updated. ORS 247.563

Acronyms

BT Ballot type

CASS Certified Address Street Service

DMV-COA Department of Motor Vehicles-Change of Address

FPCA Federal Postcard Application

FVAP Federal Voting Assistance Program

GPC General Purpose Cart

HAVA Help America Vote Act

IMB Intelligent Mail Barcode

LPB Large Print Ballot

L&A Logic and Accuracy Test

MLNA Moved Left No Address

MOVE Military and Overseas Voter Empowerment Act

NAV Non-Affiliated Voter

NCOA National Change of Address

NLT Not Later Than

NST Not Sooner Than

NVF Number to Vote For

NVRA National Voter Registration Act

OAR Oregon Administrative Rule

OCR Optical Character Recognition

OCVR Oregon Central Voter Registration System

OMV Oregon Motor Voter

ORS Oregon Revised Statute

PCT Precinct

SOS Secretary of State

SFTP Secure File Transfer Protocol

Acronyms (cont.)

UOCAVA Uniformed and Overseas Citizens Absentee Voting Act of 1986

USPS United States Postal Service

UPS United Parcel Service

VBM Vote by Mail

VCC Voter Confirmation Card

VNC Voter Notification Card

VP Voters' Pamphlet

VRC Voter Registration Card

Sample Election Observer Rules

Office of Any County Clerk

Elections Division

Election Observer Rules

Check in Procedures

- 1 All observers must report and sign-in daily at front counter.
- 2 An Official Observer badge will be issued and must be worn at all times.
- 3 All observers must be escorted by designated election staff to and from designated observer stations.
- 4 When leaving for the day, return the badge to the front counter.

General Rules

I, the undersigned, having been appointed as an observer of the (insert election date) process, agree to comply with the following rules:

- 1 Observers will conduct themselves in a professional manner.
- 2 Observers will remain silent and not interfere with the activities of Election workers.
- 3 Observers will address all questions to a designated supervisory staff member and comply with their directions.
- 4 Observers will wear the Official Observer badge at all times while in the ballot processing area.
- 5 Observers may not handle any ballots or election materials.
- 6 Observers must keep confidential and not divulge to anyone election results until after 8 pm on Election Day.

4	n	
	U	
T	9	,

Violation of these rules may result in removal from the premises and may result in criminal and/or civil penalties as provided for in ORS 260.993 and ORS 260.995.

Date	Printed Name	Signature	Representing

Sample Oregon County Ballot Security Plan

This sample security plan is intended to provide quidance to counties – it is not a statement of minimum or maximum requirements.

Oregon County Ballot Security Plan (as of latest revision date)

I Introduction

A security plan must be submitted to the Secretary of State, Elections Division, not later than the 31st of January of each year. Any revisions to the plan must be submitted not later than one business day after the revision is made. The security plan and all supporting documentation are confidential and not subject to public disclosure.

All ballots must be carefully secured from their inception in the county's computers, through printing, insertion, to the electors and final storage. This secure process must be followed through ballot reception, verification, inspection and counting. The County Elections Official must include accountability procedures for ballots during the election process. During each phase of the process the County Elections Official must maintain an audit trail for all ballots, whether voted or unused.

Copies of all security agreements with outside vendors must be submitted to the Secretary of State as part of the overall security plan.

This sample plan provides for security at the various stages of the election process in Oregon County. This sample plan provides a basis for an actual overall county security plan and is intended to be customized to fit each elections jurisdiction's needs.

II Ballot Security at the Printers

The following security procedures are to be implemented to safeguard the ballots during the printing and binding process:

- → Ballots should be accessible only to authorized personnel while being printed.
- → All ballots will be typeset using computers that do not allow access by unauthorized users, either on the printer's premises or from the outside. Backup documentation, printed ballots, and depending on the county tally system— any negatives, printing plates and metal plates, must be kept secure.
- → Include accountability methods for:
 - ✓ Negatives
 - ✓ Printing plates and ballots
 - ✓ Audit trail of ballots

III Ballot Storage Security

All ballots, voted or unused, must be locked in a secure room and accessible to authorized personnel only. Provide the number and location of all video surveillance cameras within the elections office.

IV Ballot Security During Insertion

- → The secure room must be locked when authorized personnel are not present.
- → Ballots must be stored in sealed boxes or a secure room until the insertion begins.
- → Security Agreement with Vendor:
 - ✓ provide personnel assuring security on site
 - ✓ an Oregon County Elections staff worker shall verify receipt of ballots upon delivery from the printer, first verifying the count of ballots received by style and number ordered

V Ballot Security During Transport

- → During transfer from printing vendor, ballots must remain in boxes that are sealed. If applicable, upon arrival to insertion vendor, vendor verifies receiving ballots to be inserted.
- → After insertion of ballots, ballots are again stored. These are locked in a secure room until mailing.
- → For counties using a vendor for inserting ballots, ballots are picked up from insertion vendor site by the county or by Postal Service. At that time, the Post Office takes custody of the ballots.
- → Unused ballots from insertion site are brought back to the County Elections Office by authorized personnel.
- → Between Post Office and/or Vendor Presort and Elections (for ballots mailed from Elections Division), ensure that all ballot envelopes are sealed or that authorized personnel accompany the ballots to the Post Office or Vendor Presort.
- → For counties using separate locations for ballot verification and ballot processing, ensure all ballot envelopes are sealed and that authorized personnel accompany the ballots between buildings.
- → Between Dropsite and Elections:
 - ✓ Authorized personnel shall package all voted ballots received in transport carrier boxes provided by the county election office. The boxes shall be securely sealed with seals provided by county elections.
 - ✓ Transport between sites shall be provided by two authorized personnel or a enforcement or deputized personnel. Transporters shall not stop, park or leave the ballots unguarded while in route to processing, in order to maintain security. If using two elections staff, it is recommended they not be members of the same political party.

VI Ballot Security at Dropsites

- → Secure ballot boxes shall be within sight of an authorized person throughout the hours that the site is open to the public or secured in such a manner as to prevent tampering (e.g. mailbox type installed drop slots that are permanent.). The box shall be removed from public view at end of each site workday, and locked at a secure location assuring the security of the ballots.
- → When the box is full or at specified times during the election time frame, the ballots that have been turned in shall be removed from the secure ballot box, placed in a secure transport carrier box and forwarded to the county elections office via two authorized personnel or by a law enforcement or a deputized personnel. The authorized personnel shall have written authorization signed by the election official and show it to the Dropsite personnel for verification prior to turning over the ballots.
- → Each site shall have a joint security agreement signed by the Drop Site Manager and the Election Official.
- → Dropsite Security forms must be completed and filed with the Secretary of State.

VII Security of Voted Ballots Awaiting Verification

- → Voted ballots are retrieved from the Post Office on a daily basis or as often as required. Ballots are also removed from official ballot reception boxes as necessary. All problems, such as the ballots with no signatures, are separated and investigated at this time.
- → While ballots are being processed, access to this space shall be limited to authorized personnel only.
- (?) See Appendix 1, Observers Rules, of Vote by Mail Manual.

VIII Security of Voted Ballots Verified and Awaiting Inspection

→ After signature verification, the acceptable voted ballots shall be sorted by precinct (if required by vote tally system), counted and kept in a secured manner and location. All ballots other than accepted voted ballots should be stored in a secure area.

IX Security of Voted Ballots Opened and Inspected

→ Ballots that have been inspected and are awaiting vote tally are kept in sight of authorized personnel and/or law enforcement or deputized personnel at all times. If ballots cannot be counted by the end of the day, county election officials shall secure ballots until the tally of ballots begins.

X Ballot Tally System

- → A county security plan must contain information specific to the county ballot tally system to ensure computer access security. Only authorized personnel may access the system.
- → The plan must also contain provisions for the security of offsite storage for systems backup.
- → The plan must address security of system during 7 day scanning period.

XI Post Election Security

→ Seal and store all ballots, including ballots received too late, provisional ballots and challenge ballots in a secure facility accessible only to authorized personnel.

XII Other Security Considerations

- → Security associated with media relations groups.
- → Security at times when ballots are being processed, such as during verification or during processing access to spaces where ballots are being handled shall be limited to authorized personnel.
- → Security associated with elections observers:
 - ✓ Observers will be limited depending on amount of space.
 - ✓ Interested observers must sign and comply with the Election Observer Rules.

XIII Emergency Circumstances

→ Include in a county security plan any plans to handle ballot processing and security of such, in the event of various emergency circumstances.

XIV Prevention of early release of scanned ballot results

→ A county security plan must address prevention of a premature release of vote tally information.

Sample Replacement Ballot Return Envelope

Specially Printed

Front of sample envelope not to scale



Back of sample envelope not to scale

REPLACEMENT BALLOT





NEDWARD FLANDERS 738 EVERGREEN TER SPRINGFIELD OR 97477-0808

իկվիցի Միեդի ԱդրիՄի իկիսորի իսդ Արժիս Մե

Voter's Statement

By signing, I certify that:

- \rightarrow I am a US Citizen.
- \rightarrow I am the person to whom this ballot was issued.
- \rightarrow I am legally qualified to vote in the county that issued this ballot.
- → This is the only ballot I have voted this election
- \rightarrow I still live at the address where I am registered to vote.

Replacement Ballot Statement

By signing this envelope, I certify that I have requested this replacement ballot.

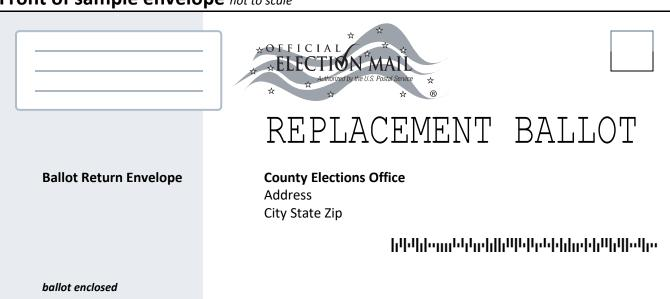
voter's signature

NEDWARD FLANDERS

Sample Replacement Ballot Return Envelope

Rubber Stamp

Front of sample envelope not to scale



Back of sample envelope not to scale

REPLACEMENT BALLOT



HOMER J SIMPSON 742 EVERGREEN TER SPRINGFIELD OR 97477-0808

||ԵվուՄյ|ԵՄ||Եգու|||ԿԵկ|Մյ|Մյ|ոյես-իս|||յոյԿլԿեվ|լ

Voter's Statement

By signing, I certify that:

- \rightarrow I am a US Citizen.
- ightarrow I am the person to whom this ballot was issued.
- \rightarrow I am legally qualified to vote in the county that issued this ballot.
- → This is the only ballot I have voted this election
- \rightarrow I still live at the address where I am registered to vote.

Replacement Ballot

By signing this envelope, I certify that I have requested this replacement ballot.

voter's signature

HOMER J SIMPSON


Sample Vote by Mail Challenge Form

Vote by Mail Challenge Form SEL 535 rev 02/14 ORS 254.415 An elections official or elector challenging the ballot of a person they know or suspect not to be qualified as an elector must affirm a statement of facts upon which the challenge is based. A person's ballot may not be challenged once it is removed from its return envelope for processing. **Election Official Elector** This filing is made by: **Challenge Information Precinct Number Challenge Number** Challenger Name **Contact Phone Address Person Being Challenged** Name Statement of Facts The person named above is challenged as a qualified voter for the following reason(s): Oath of Challenger Signature County Elections Official Subscribed and affirmed before me on this day by the challenger named above: Date **Signature**

Sample Return Envelope

Provisional Ballot

Front of sample envelope not to scale



PROVISIONAL BALLOT

325.1

MARGARET SIMPSON 742 EVERGREEN TER SPRINGFIELD OR 97477-0808

<u>իկվերիՍիերիՍերովՍիիՍիիսո</u>վիժումի

Voter's Statement

By signing, I certify that:

- \rightarrow I am a US Citizen.
- ightarrow I am the person to whom this ballot was issued.
- \rightarrow I am legally qualified to vote in the county that issued this ballot.
- ightarrow This is the only ballot I have voted this election
- \rightarrow I still live at the address where I am registered to vote.

voter's signature

MARGARET SIMPSON

Sample Dropsite Security Plan Form

Springfield County, Oregon

Date of Election

Official Sites for ballot Deposit Security Plan (Dropsites)

Date and hours	Transport security and frequency of collection	Security Include whether box is supervised and/or permanently mounted	Other security measures daily supervision of box, security cameras, etc	
Cypress Creek Recorder's Off	ice			
10/20–11/6 business hours; 11/7 until 8 pm	Mondays, Fridays and Election day in the morning, afternoon and during 8 pm sweep	Padlock on ballot box; box is locked in a secure room in city hall at night by city staff.	Drop box in lobby of the recorder's office in sight of city staff.	
Ogdenville Recorder's Office				
10/20–11/6 business hours; 11/7 until 8 pm	Mondays, Fridays and Election day in the morning, afternoon and during 8 pm sweep	Padlock on ballot box; box is locked in a secure room in city hall at night by city staff.	Drop box in lobby of the recorder's office in sight of city staff.	
Capital City Recorder's Office				
10/20–11/6 business hours; 11/7 until 8 pm	Mondays, Fridays and Election day in the morning, afternoon and during 8 pm sweep	Padlock on ballot box; box is locked in a secure room in city hall at night by city staff.	Drop box in lobby of the recorder's office in sight of city staff.	
Springfield Recorder's Office				
10/20–11/6 business hours; 11/7 until 8 pm	Mondays, Fridays and Election day in the morning, afternoon and during 8 pm sweep	Padlock on ballot box; box is locked in a secure room in city hall at night by city staff.	Drop box in lobby of the recorder's office in sight of city staff. Drop box monitored at night by a surveillance camera.	
Haverbrook Aquatic District	Office			
10/20–11/6 business hours; 11/7 until 8 pm	Mondays, Fridays and Election day in the morning, afternoon and during 8 pm sweep	Padlock on ballot box; box is locked in a secure room in city hall at night by city staff.	Extra long hours, open on weekends	
Springfield County Clerk's Of	fice in lobby of Courthouse			
10/20–11/6 business hours; 11/7 until 8 pm	Daily	Locked box during day; box locked in secure room in clerk's office at night	Drop box unattended at courthouse lobby, courthouse doors staffed by sheriff's deputies at metal detecting machine.	
Drive Through Drop Box in Parking Lot of Brockway Hardware				
10/20–11/6 24-hour access; 11/7 until 8 pm	Daily	Locked and anchored to the ground.	Ballots may be deposited without leaving the car.	
Drive Through Drop Box in East Parking Lot of Courthouse				
10/20–11/6 24-hour access; 11/7 until 8 pm	Daily	Locked and anchored to the ground.	Ballots may be deposited without leaving the car.	

County Elections Official			
Signature	Date		

Sample Signature Verification Problems

Signature change has taken place because of age or other factors. If the change is too great recommend that the voter re-register.



Signature 2 should be challenged as a possible forgery. Check the registrations of other registered voters in the household with signature 2.




The signatures show differences, but the differences could be attributed to when the signature was made and the age of the writer at the time. Recommend that the subject re-register.

Dill Murphy William Murphy

Signature 1 Signature 2

Signature 1 displays different capital letters and pre-strokes of lower case letters than signature 2. Take into account the time factor (e.g. signature 1 was written in 1967 and signature 2 was written in 1984).



Signature 1



Signature 2

Signature 2 shows a great difference and change from signature 1. Registered subject might have been influenced by calligraphy, etc. or other subject is responsible. Recommend that the subject re-register.





Signature 2

Signatures cannot be compared. Signature 1 is printed and signature 2 is handwritten. Recommend that the subject re-register and use the signature that he wants recognized as his official voting signature.

Signature 1

Signature 2

Sample Notice of Rejected Ballot

Office of Any County Clerk

Elections Division

Notice of Rejected Ballot

Dear Elector,

I regret to inform you that your ballot for this past election was not counted. We are providing you this notice so next election you can correctly vote your ballot and your ballot will be counted.

Your ballot was not counted for one of the following reasons:

→ You did not sign your return identification ballot envelope and did not respond to our attempt, if any was possible, to contact you

or

→ Your ballot was received after 8 pm on Election Day and the postmark indicated you mailed your ballot too late. Please note if you are not sure you have enough time to mail your ballot we recommend you use an official drop site box to assure your ballot will be delivered in time.

Sincerely,

County Elections Official

Sample Federal Only Ballot Request Form

Federal Only Ballot Request Form SEL 525 rev 01/14 Compare the questions below as they apply to your situation to help determine the eligibility to count your provisional ballot. **Elector Information** Last Name First Name **New Residence Address** City State Zip Code County Old Residence Address City State Zip Code County Complete Below for Federal Only Ballot (ORS 247.410) □No Have you moved here from another state? Yes If yes, what was the exact day/month/year you moved to Oregon? Have you voted for US President in another state for the nomination or election in which you are requesting a ballot? Yes ☐ No Primary Yes ☐ No General I attest/affirm that: \rightarrow The above is true and correct. I am qualified to register to vote in Oregon but I will have resided in the state for less than 20 days before the election. I have not voted for the nomination or election of the US President in another state during six months preceding this request. Signature **Date Signed**

Sample HAVA Voter Registration Identification Letter

Office of Any County Clerk Elections Division

Voter Name
Voter Address

Dear

County Elections has received your voter registration card. However, we are unable to complete your registration because identification information required under federal law was not included with your registration application. Until you provide this required information, your votes on federal offices, including President of the United States will not be counted.

Under the Help America Vote Act of 2002 you must provide the applicable identifying information to be eligible to vote on federal offices:

If you have a current, valid Oregon DMV Driver's License or Identification Card

- → your Oregon DMV Driver's License/ID number
 - (i) The license or ID number must be current and valid.
 - ✓ a suspended license is valid
 - √ a revoked license is not valid

If you do not have a current, valid Oregon DMV Driver's License/ID

- → the last four digits of your Social Security number
 - **1** Be sure to select the box indicating you do not have a valid Oregon Driver's License/ID number.

If you do not have a current, valid Oregon DMV Driver's License/ID or a Social Security number and are registering by mail

- → a current and valid photo identification that shows your name
 - (i) If an expiration date is provided on the photo identification that identification must not have expired.
- → a current utility bill, bank statement, government check, paycheck or other government document **that** shows your name and address
 - i The address listed must match the residence or mailing address submitted on your voter registration card.
 - Be sure to select the box indicating you do not have a valid Oregon Driver's License/ID or a Social Security number.

You may provide this identification by submitting a new registration form including the required information by mail or in person at your County Elections Office.

It is important that you act promptly. Please contact our office at XXX-XXXX if you have any questions regarding this matter.

Sincerely,

Sample Voter Registration Inquiry Letters

Notice of Incomplete Voter Registration

Office of Any County Clerk Elections Division	
Voter Name Voter Address	Date
Dear ,	
We received your voter registration card in the mail on It was determined the card that we need further information before we can process this registration. We determined this for the following reason:	
 → Our records indicate that the residence address you listed on your voter registration card is a business address. → Our records indicate that the residence address that you listed on your voter registration does have been unable to verify the address as being a valid residence address in our County. → Our records indicate that this may be a vacation residence and your permanent residence is → Other Reason 	es not exist. W
Oregon law states that a person's residence must be the place in which habitation is fixed and to the person is absent, the person intends to return.	which, when
Please contact us at XXX-XXXX or provide us additional written evidence to consider in detereligibility. If we do not receive a response from you, it could result in rejection of your voter register.	
Sincerely,	
County Elections Official	

Appendix 12a

Sample Voter Registration Inquiry Letters

Notice of Rejection of Voter Registration

Office of Any County Elections Division	y Clerk	
Voter Name Voter Address		Date
Dear ,		
		County Elections Office sent you a letter questioning your voter ceived, we are rejecting your registration, as authorized by ORS
than the 10th day from	m the date of this	request a hearing. The request must be received in our office no later otice. We will then notify you of the date, time and location of the evidence of qualification.
Sincerely,		
County Elections Offic	ial	

Appendix 12b

Sample Voter Registration Inquiry Letters

Notice of Hearing to Determine Voter Eligibility per ORS 247.174(3)

Office of Any County Clerk Elections Division	
Voter Name Voter Address	Date
Dear ,	
County. Below	for a hearing to determine your qualifications as a voter in w is the date, time and location of the scheduled hearing. At this hearing, ation. Attached to this notice is a list of factors that can be considered in
If upon conclusion of the hearing, it is	determined that you are qualified, your registration will be processed.
The hearing is scheduled for:	at am/pm
The location of this hearing will be:	
_	
If you have any questions, please call	our office at XXX-XXX-XXXX.
Sincerely,	
County Elections Official	

Appendix 12c

Sample Voter Registration Inquiry Letters

Voter Registration Inquiry sent under ORS 247.195

Voter Name Voter Address Dear , In reviewing our records, it appears that the residence address listed on your voter registration card may be inaccurate. Listed below is the information we show on your voter registration. If your name, residence address, mailing address, or political party has changed, you must update your registration. A voter registration card is enclosed for that purpose. You can also go to www.oregonvotes.gov/register to update your registration online. If this information is correct, please sign the statement at the bottom of this letter and return this letter to us. If we do not receive a response from you by (not later than the 20th day from the date of this notice), this may require further review and could result in your voter registration either being rejected or cancelled. Name: Residence Address: Mailing Address: Political Party: If you have any questions, please call our office at XXX-XXX-XXXX. Sincerely, County Elections Official Voter Attestation/ Affirmation By signing this document, I attest/ affirm that: → My name, residence address, mailing address (if different) and political party shown above are correct. Signature □ Date Date	Office of Any County Clerk Elections Division	
In reviewing our records, it appears that the residence address listed on your voter registration card may be inaccurate. Listed below is the information we show on your voter registration. If your name, residence address, mailing address, or political party has changed, you must update your registration. A voter registration card is enclosed for that purpose. You can also go to www.oregonvotes.gov/register to update your registration online. If this information is correct, please sign the statement at the bottom of this letter and return this letter to us. If we do not receive a response from you by (not later than the 20th day from the date of this notice), this may require further review and could result in your voter registration either being rejected or cancelled. Name: Residence Address: Mailing Address: Political Party: If you have any questions, please call our office at XXX-XXX-XXXX. Sincerely, County Elections Official Voter Attestation/ Affirmation By signing this document, I attest/ affirm that: My name, residence address, mailing address (if different) and political party shown above are correct.		Date
inaccurate. Listed below is the information we show on your voter registration. If your name, residence address, mailing address, or political party has changed, you must update your registration. A voter registration card is enclosed for that purpose. You can also go to www.oregonvotes.gov/register to update your registration online. If this information is correct, please sign the statement at the bottom of this letter and return this letter to us. If we do not receive a response from you by (not later than the 20th day from the date of this notice), this may require further review and could result in your voter registration either being rejected or cancelled. Name: Residence Address: Mailing Address: Political Party: If you have any questions, please call our office at XXX-XXX-XXXX. Sincerely, County Elections Official Voter Attestation/ Affirmation By signing this document, I attest/ affirm that: → My name, residence address, mailing address (if different) and political party shown above are correct.	Dear ,	
If we do not receive a response from you by	inaccurate. Listed below is the information we show on your voter registration. If you mailing address, or political party has changed, you must update your registration. A v	r name, residence address, oter registration card is
date of this notice), this may require further review and could result in your voter registration either being rejected or cancelled. Name: Residence Address: Mailing Address: Political Party: If you have any questions, please call our office at XXX-XXXX-XXXX. Sincerely, County Elections Official Voter Attestation/ Affirmation By signing this document, I attest/ affirm that: → My name, residence address, mailing address (if different) and political party shown above are correct.	If this information is correct, please sign the statement at the bottom of this letter and	d return this letter to us.
Residence Address: Mailing Address: Political Party: If you have any questions, please call our office at XXX-XXXX. Sincerely, County Elections Official Voter Attestation/ Affirmation By signing this document, I attest/ affirm that: My name, residence address, mailing address (if different) and political party shown above are correct.	date of this notice), this may require further review and could result in your voter regi	•
Mailing Address: Political Party: If you have any questions, please call our office at XXX-XXXX. Sincerely, County Elections Official Voter Attestation/ Affirmation By signing this document, I attest/ affirm that: → My name, residence address, mailing address (if different) and political party shown above are correct.	Name:	
Political Party: If you have any questions, please call our office at XXX-XXXX. Sincerely, County Elections Official Voter Attestation/ Affirmation By signing this document, I attest/ affirm that: My name, residence address, mailing address (if different) and political party shown above are correct.	Residence Address:	
If you have any questions, please call our office at XXX-XXX. Sincerely, County Elections Official Voter Attestation/ Affirmation By signing this document, I attest/ affirm that: → My name, residence address, mailing address (if different) and political party shown above are correct.	Mailing Address:	
Sincerely, County Elections Official Voter Attestation/ Affirmation By signing this document, I attest/ affirm that: → My name, residence address, mailing address (if different) and political party shown above are correct.	Political Party:	
County Elections Official Voter Attestation/ Affirmation By signing this document, I attest/ affirm that: → My name, residence address, mailing address (if different) and political party shown above are correct.	If you have any questions, please call our office at XXX-XXX-XXXX.	
Voter Attestation/ Affirmation By signing this document, I attest/ affirm that: → My name, residence address, mailing address (if different) and political party shown above are correct.	Sincerely,	
Voter Attestation/ Affirmation By signing this document, I attest/ affirm that: → My name, residence address, mailing address (if different) and political party shown above are correct.		
By signing this document, I attest/ affirm that: → My name, residence address, mailing address (if different) and political party shown above are correct.	County Elections Official	
→ My name, residence address, mailing address (if different) and political party shown above are correct.	Voter Attestation/ Affirmation	
correct.	By signing this document, I attest/ affirm that:	
Signature		shown above are
	Signature)ate

Appendix 12d

Sample Voter Registration Inquiry Letters

Notice of Hearing to Determine Voter Eligibility per ORS 247.195(2) sent under ORS 247.195(1)

Office of Any Co	ounty Clerk			
Elections Division	1			
Voter Name				Date
Voter Address				
Dear ,				
validity of your re so that you may p	egistration. Since an ade present evidence of qua	equate response was no alification. Attached to t	t received from	u a letter inquiring into the you, a hearing will be scheduled t of factors that can be
	termining residency for	•		
If upon conclusio be cancelled.	n of the hearing, it is de	etermined that your regi	stration is not va	alid, your voter registration will
The hearing is so	cheduled for:		at	am/pm
The location of t	this hearing will be:			
If you have any q	uestions, please call ou	r office at XXX-XXX-XXXX	(.	
Sincerely,				
County Flections	Official			

Evaluating Signatures

List of characteristics for evaluating entire signatures or individual letters/groups of letters

1 Global/Overview Examination

Broad characteristics that are used to evaluate the entire signature as a unit instead of its individual parts:

- → Type of writing
 - √ hand printed, cursive or a mix of the two
- → Speed of the writing
 - ✓ Assess the appearance of the initial and terminal strokes blunt or finely tapered
 - ✓ Assess the presence or absence of changes in pen pressure
- → Line quality
 - ✓ Presence or absence of tremor
 - ✓ Presence or absence of a tracing guideline
- → Skill level of the writer
- → Style of the writing
- → Overall size of the writing
- → Overall spacing of the writing
- → Overall proportions
- → Slant/Slope of the writing
- → Style and construction of connecting strokes
- → Position of the signature on the signature line or baseline

2 Localized Examinations

Examinations of specific letters or combinations of letters within a signature:

- → Size
 - ✓ Letters that are given preference in size or conversely, suppressed
- → Internal spacing
 - ✓ between individual letters or letter combinations
- → Proportions
 - ✓ Components of individual letters
 - ✓ Letter combinations
- → Presence or absence of pen lifts
- → Letters or letter combinations that have a divergent slant/slope
- → Pinpoint characteristics that are distinctive within the writer's signature

Minimum Language Required for Return Identification Ballot Envelope Attestation

By Signing I certify that:

- → I am a United States Citizen;
- → I am the person to whom this ballot was issued;
- → I am legally qualified to vote this ballot;
- → This is the only ballot I have voted this election.

Undeliverable Ballot Matrix

Ballots are required to be mailed to voters by nonforwardable mail with a reply requested if not deliverable as addressed by the USPS. Those Undeliverable Ballots include the following categories and the action required by county election officials.

	Action to Take if Received:	
Category of Undeliverable Ballot	By 8 pm on Election Day	After 8 pm on Election Day
Temporarily Away Refused – Attempt to contact No Mail Receptacle – Attempt to contact	Do not take any action on this group.	Do not take any action on this group.
Moved out of State or County Attempted Not Known Forwarding Order Expired Vacant Not At This Address Moved Left No Address Moved Left No Forwarding Unable to Forward Gone No Order No Forwarding Address Not Deliverable as Addressed (not an data entry error) Unclaimed	Inactivate voter registration record, changing effective date of registration to election day or before to deduct from eligibility pool for the election, whether done prior to or after election day, but prior to certification if have any 50% measures on ballot.	Do not inactivate until after certification of election. (OAR 165-007-0130 (3))
Forwarding address to Mailing or PO address within county Forwarding address from Mailing or PO address within county PO Box Change (except military) Box Closed-No Order	Inactivate voter registration record.	Inactivate voter registration record.
Forwarding Residential Address within County	Update voter registration record, changing effective date of registration to election day or before to include in correct eligibility pool for election, whether done prior to or after election day, but prior to certification if you have any 50% measures on the ballot.	Update voter registration record, changing effective date of registration to after election day to retain in original eligibility pool. (OAR 165-007-0130 (3))
No Such Number Insufficient Address Returned for Better Address Needs Unit #-Multi Unit Address	Need to research to determine if correct data entry for address from voter registration card and if a valid address within County. → If data entry error, correct voter registration record and mail back to voter. → If correct, and voter did not provide accurate address, inactivate.	Need to research to determine if correct data entry for address from voter registration card and if a valid address within County. → If data entry error, correct voter registration record. → If correct, and voter did not provide accurate address, inactivate after certification of election. (OAR 165-007-0130 (3))

Return Identification Ballot Envelope Inquiry Letters

Notice of Unsigned Ballot Envelope voter failed to sign the return identification ballot envelope

Office of Any County Clerk Elections Division	
Voter Name	Date
Voter Address	
Dear ,	
County Elections has received your return identification ballot envelope election.	for this
You did not sign your return identification ballot envelope as required by Oregon Revised Statute ballot cannot be counted unless you come into our office no later than 5:00 pm the date of the election) to sign your envelope.	
Hours: 8 am-5 pm Monday-Friday	
Election Day only: 7 am – 8 pm	
If you have any questions, please call our office at XXX-XXXX.	
Sincerely,	
County Elections Official	

Return Identification Ballot Envelope Inquiry Letters

Notice of Non Signature Match signature on return identification ballot envelope does not match voter registration record

Office of Any County Clerk	
Elections Division	
Voter Name	Date
Voter Address	
Dear ,	
County Elections has received a voted ballot for theelection, returned in a return identification ballot envelope that was issued in your nar	
However, your ballot has been challenged because the signature on the return identificant match signatures contained in your voter registration record.	cation envelope does not
We have enclosed a new voter registration card for your convenience. Please complete our office by 5 pm on, (14 days from the date of the election) or you your signature in person by coming to our office at	may choose to update
Your ballot will not count unless, after comparison, we can verify the signature on your envelope matches the signature on your new voter registration card. If a new voter regreturned by, your registration will be placed in inactive sta will not receive a ballot for future elections, or be qualified to sign petitions until you s registration card.	gistration card is not atus. This means that you
If you have any questions, please call our office at XXX-XXX-XXXX.	
Sincerely,	
County Elections Official	

Guide for Local Measure Elections

Local Option Tax Measure Taxes within Measure 5 limits; not available for ESDs; 50% voter turnout required

Ballot Title Required Language Word count provided in ORS 250.035(1) Outer Envelope Style ORS 250.038 → Length, in years, the proposed local option tax is to be imposed. Part of **New Local Option Tax** question. 280.070(5)(a) → Must include clearly and boldly in red, "CONTAINS VOTE ON PROPOSED TAX → First fiscal year in which the proposed local option tax will be imposed. Part INCREASE." of question. 280.070(5)(b) **New Local Option Tax New Local Option Tax and Renewal of** → "This measure may cause property taxes to increase more than three **Current Local Option Tax** percent." Additional statement placed after question; not included in word → Must include clearly and boldly in red, count. 280.070(4)(a) "CONTAINS VOTE ON PROPOSED TAX **Renewal of Current Local Option Tax** INCREASE." → "This measure renews current local option taxes." Additional statement placed after question; not included in word count. 280.070(4)(b) **Renewal of Current Local Option Tax** → "This measure may be passed only at an election with at least a 50 percent → Must include clearly and boldly in red, voter turnout." First statement in summary; not included in word count; not "CONTAINS VOTE ON RENEWAL OF required for elections in May or November of any year. 250.036 CURRENT LOCAL OPTION TAXES." → Total amount of local option tax to be raised, in dollars and cents. Part of summary; not included in word count. 280.075(2) → If there is an estimated tax impact, "The estimated tax cost for this measure is an ESTIMATE ONLY based on the best information available from the county assessor at the time of estimate and may reflect the impact of early payment discounts, compression and the collection rate." Part of summary; not included in word count. 280.075(1)

0

Local option taxes can be used for general or specific purposes and capital projects. Local option taxes used for capital projects may be imposed for the expected useful life of the capital project or 10 years, whichever is less.

General Obligation Bonds Outside Measure 5 limits; 50% voter turnout required

Ballot Title Required Language Word count provided in ORS 250.035(1)	Outer Envelope Style ORS 250.037(4)
→ "If the bonds are approved, they will be payable from taxes on property or property ownership that are not subject to the limits of sections 11 and 11b, Article XI of the Oregon Constitution." Last sentence after question; not included in word count. 250.037(1)	→ Must include clearly and boldly in red, "CONTAINS VOTE ON PROPOSED TAX INCREASE."
→ "This measure may be passed only at an election with at least a 50 percent voter turnout." First statement in summary; not included in word count; not required for elections in May or November of any year. 250.036	
→ A reasonably detailed, simple and understandable description of the use of proceeds. Part of summary; included in word count. 250.037(3)	

Permanent Rate Limit For operating taxes for a district that has never imposed a property tax, 50% voter turnout required

Ballot Title Required Language Word count provided in ORS 250.035(1)	Outer Envelope Style ORS 250.038
→ Tax rate per \$1000 of assessed value of the proposed permanent rate limitation. <i>Included in question. 280.070(6)(a)</i>	→ Must include clearly and boldly in red, "CONTAINS VOTE ON PROPOSED TAX
→ The first fiscal year in which the permanent rate limit will be imposed. Included in question. 280.070(6)(b)	INCREASE."
→ "This measure may be passed only at an election with at least a 50 percent voter turnout." First statement in summary; not included in word count; not required for elections in May or November of any year. 250.036	

(i) Measure 5 imposes no additional requirements on any other type of measure.